Review Article



Floating Bilayer Tablet Technology: A Review

Parmjit Kaur*, Sonia Dhiman, Sandeep Arora

Chitkara College of Pharmacy, Chitkara University, Chandigarh-Patiala National Highway (NH-64) – 140401, Punjab, India *Corresponding author's E-mail: parm.yahoo.com@gmail.com

Accepted on: 30-01-2013; Finalized on: 28-02-2013.

ABSTRACT

Novel drug delivery system overcomes the physiological problems of gastric retention by decreasing fluctuations in blood drug concentration with consequent reduction in undesirable toxicity and poor efficiency. Approaches have been introduced to prolong gastric residence time such as floating system, modified shape, swelling, expanding system and high density system. Bilayer floating drug delivery systems exhibits a unique combination of floatation and bilayer which prolongs residence in the stomach. Bilayer tablet is new era for the successful development of controlled release formulation. Drug incorporated in a controlled release gastro-retentive dosage forms can remain in the gastric region for several hours and significantly prolong the gastric residence time of drugs and improve bioavailability, reduce drug waste, and enhance the solubility of drugs that are less soluble in high pH environment. Bilayer floating tablets provides both immediate as well as sustained released layer formulations. An attempt has been made in the review to introduce new technology of drug delivery system.

Keywords: Bilayer Floating Drug Delivery Systems, Controlled Release, Gastro retentive Dosage Forms, Immediate Release Layer.

INTRODUCTION

rug delivery system aims to give prolonged nontoxic drug concentration in blood and various tissues which should be therapeutically active. Temporal and spatial drug delivery is the main target for any drug delivery system. In temporal drug delivery the rate of delivery of drug to specific organs and tissues is controlled whereas targeting to specific tissues and organs occurs in spatial drug delivery. This can only be achieved by controlled or sustained drug delivery¹ For providing systemic action numbers of routes are available which are oral, rectal, parenteral, inhalational and sublingual² Today various drug delivery system are available in market among which most common are the oral drug delivery. From immediate release to site specific development occurs in the oral drug delivery. Among oral route 90% of the drugs are administered today which provides good systemic effects. Solid oral dosage forms are more stable through which tablets are the most common solid oral dosage forms. ³ But this immediate release dosage forms has many limitations as in this system effective plasma drug concentrations does not occurs because immediate release dosage form has to administered several times a day and it arises the problem of patient compliance. It also leads to toxicity due to fluctuation in plasma drug concentration. Due to this reason controlled drug delivery is gaining importance these days. Oral controlled drug delivery aims to deliver drug for an extended period of time which provide good bioavailability and which makes the dosage form reproducible. The system gets many difficulties due to physiological problems like absorption window is narrow for some drugs and alteration in emptying time of stomach and drugs has stability issues in intestine. To overcome these difficulties gastroretentive drug delivery system (GDDS) is designed which provide oral controlled

sustained dosage form as it delivers the drug at slow rate in systemic circulation and maintains effective plasma concentration because drug is retained in stomach for a prolonged period of time as compare to conventional oral dosage form.⁴

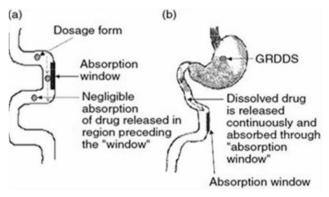
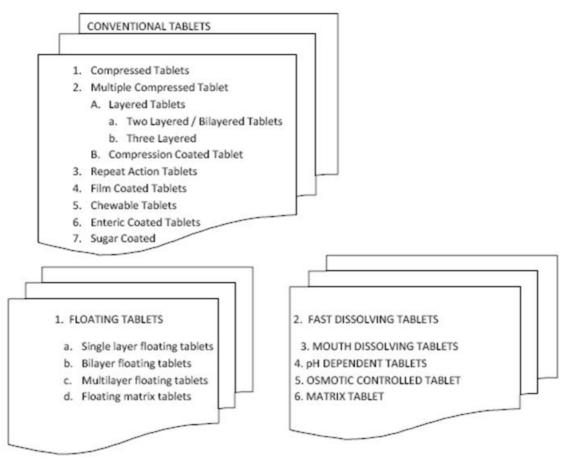


Figure 1: Conventional Dosage Form shows negligible absorption whereas in GRDDS drug is continuously absorbed.⁵

According to British Pharmacopoeia tablets are defined as convex or flat faces which are circular and are formed by compression of active pharmaceutical ingredient and other excipients^{3.} Tablets provide many advantages as they are the most stable dosage form since they are dry, easy to manufacture and cost effective, provide good patient compliance and extended shelf life⁶. According to their use they are of many types which are tablets for oral ingestion, tablets for oral cavity, and tablets for other routes. Tablets can be produced by two method granulation and direct compression. Granulation can be dry granulation and wet granulation. But now a day's direct compression method is commonly used due to increasing use of novel excipients.





TYPES OF TABLETS FOR ORAL INGESTION

FLOATING DRUG DELIVERY

Floating drug delivery is a technique to achieve gastric retention. Floating was first described in year 1968 by Davis. The system remains buoyant in stomach for a prolonged period of time because they have density lower than the gastric content. The drug in this system is released slowly at a particular rate as the system is floating on the gastric contents. Due to which better control over fluctuations occurs in plasma drug concentration and as a result increase in gastric retention occurs.³ Several approaches such single and multiple units have been used to design floating units.⁷ Floating system should have specific less than gastric content i.e. 1.004-1.01g/cc. And system should form cohesive gel barrier. It acts as a reservoir and releases the content slowly. To provide controlled and consistence drug delivery selection of excipients is very important. Improved floating property of drug delivery is achieved by high molecular weight and less hydrophilic polymers. ⁸Various approaches to increase gastric retention are designed and these are Hydrodynamically balanced intragastric delivery of drug, Intragastric floating gastrointestinal delivery of drugs, Intragastric osmotically controlled delivery of drugs, Inflatable gastrointestinal delivery of drugs, Bio(muco)adhesive delivery of drugs, Intrarumen controlled release delivery of drug through device and with coadministration of GI motility-reducing device.⁹

CLASSIFICATION OF FLOATING SYSTEM

- A. Non-effervescent system
 - a. Colloidal gel barrier system
 - b. Bilayer floating tablets
 - c. Microporous compartment system
 - d. Alginate beads
 - e. Hollow microspheres
- B. Effervescent system
 - a. Volatile liquid containing system
 - b. Gas generating system

A. Non-Effervescent Systems:

After swallowing the drug swells with the imbibition of gastric fluid in such a way that it's exit from stomach is prevented. Mainly the drug is mixed with gel due to which it swells when comes in contact with gastric fluid and it also maintain its shape. ⁸They remain lodged near pyloric sphincter due to which they are also called as plug-type systems. The bulk density of this system is <1. The buoyancy to the dosage form is mainly due to the air entrapped within swollen matrix and this swollen matrix acts as a reservoir which imparts sustained release of drug. ¹⁰ Gel forming and swellable cellulose type of hydrocolloids, polysaccharides and matrix forming



polymers like polyacrylate, polystyrene, polycarbonate, carbopol, sodium alginate and polymethacrylate are used in non-effervescent system.¹¹

a. Colloidal Gel Barrier System

Hydrodynamically balanced system first designed by Sheth and Tossounian. They remain buoyant in the stomach due to gel-forming hydrocolloids and this enhances GRT and increases the amount of drug at the absorption site. Various gel forming agents used in this system are highly soluble cellulose type hydrocolloids which are hydroxyethyl cellulose, hydroxypropyl cellulose, hydroxypropyl methyl cellulose, polysaccharides and matrix forming polymers such as polycarbophil, polystyrene.¹²

b. Bilayer Floating Tablets

This system basically contained two layers an immediate release layer and sustained release layer. Immediate release layer release the initial dose immediately and sustained layer forms colloidal gel barrier by absorbing gastric fluid and thereby it maintain density of less than one and remain floating in stomach.¹³

c. Microporous Compartment System

In this inside the microporous compartment which has pores in the top and bottom walls contains encapsulated drug reservoir. In drug reservoir peripheral walls are completely sealed due to this sealing direct contact of undissolved drug with gastric surface is prevented. Entrapped air in the floating chamber stimulates the system to float over gastric content. Through an aperture the gastric fluid enters which dissolves the drug for absorption across intestine.¹⁴

d. Alginate Beads

By freeze-dried calcium alginate beads multi-unit floating dosage forms have been developed. By precipitation method spherical beads of approximately 2.5 mm have been prepared by dropping sodium alginate solution into aqueous solution of calcium chloride.

Seprated beads form porous system when they are snapfrozen in liquid nitrogen and then freeze dried for 24 hours at -40 C. The prepared beads float for over 12 hours and increases the residance time for more than 5.5 hours.¹⁵

e. Hollow Microspheres

To prepare hollow microspheres loaded with drug a novel emulsion solvent diffusion method and solvent evaporation method was used which prolong the gastric retention time of dosage form. The drug release and buoyancy for dosage form depends mainly upon the quantity of polymer, solvent system and plasticizer to polymer ratio. Mainly polymers used are calcium alginate, cellulose acetate, eudragit S, polycarbonate and pectin.¹⁶

B. Effervescent Systems:

Various types of swellable polymers such as chitosan and methylcellulose and effervescent material such as sodium bicarbonate, citric acid, tartaric acid and calcium carbonate are used to formulate effervescent dosage form. The system when come in contact with acidic gastric content liberates carbon dioxide and in swollen hydrocolloid it gets entrapped and provides buoyancy to the dosage form.¹⁷

a. Volatile Liquid Containing System

Inflatable chamber with a liquid can be incorporated which provide sustained gastric retention of drug delivery system. Liquids in this system include cyclopentane, ether that gasifies at body temperature which causes inflatation of the chamber in the stomach. ¹⁸ They contain hollow deformable unit which are osmotically controlled floating systems. System is divided into two compartment first compartment contains drug and there is volatile liquid in the second compartment. ¹⁹

b. Gas Generating System

It basically contains polymers that gasifies at body temperature effervescent compounds such as sodium bicarbonate, citric acid, tartaric acid, swellable polymers like methocel, polysaccharides like chitosan. Resin beads loaded with bicarbonate and coated with ethylcellulose is the most common approach for preparation of these systems. The ethycellulose coating is insoluble but permeable to water which release carbon dioxide due to which it float.²⁰

 Table 1: Polymers used in floating drug delivery²¹

Sustained Release Polymers	HPMC K100M, HPMC K15M, HPMC E LV, Polycarbonate, Polyethylene Glycol, Sodium Alginate, Carbopol, Eudragit.
Effervescent Generating System	Citric acid, Tartaric Acid, Sodium Bicarbonate, Citroglycine.
Polymers which increase buoyancy	Ethylcellulose
Polymers which decrease release	Talc, Magnesium Stearate, Dicalcium Phosphate.
Polymers which increase release	Mannitol, Lactose.
Inert Polymers	Long Chain Fatty Alcohol, Fatty Acid, Beeswax.
Polymers with low density	Foam powder of polypropylene.

FLOATING BILAYER TABLETS

Floating bilayer tablets contain two layers an immediate release layer and a sustained release layer. These tablets are mainly designed to reduce the frequency of administration and to increase duration of action. In this immediate release layer release the drug immediately and the sustained release layer which is also called as maintenance layer release the drug over prolong period



of time and maintain therapeutic index. Two drugs can also be incorporated in two layers.

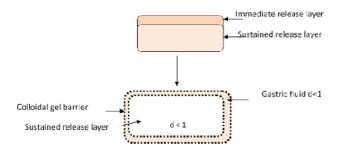


Figure 2: Sustained release layer forms colloidal gel barrier which floats.

Immediate release layer provide rapid absorption of drug and sustained release layer provides prolonged release of drug over a period of time in a productive and predictable way. After the release of immediate layer, the second layer i.e sustained release layer forms colloidal gel barrier on the surface by absorbing gastric fluid and it forms a density less than gastric fluid due to this it remain by floating in the stomach for an extended time period.⁹

ADVANTAGES OF FLOATING BILAYER TABLETS

- 1. This system provide sustained drug delivery like HBS dosage form modify gastric residence time as this system remain in stomach for many hours.
- 2. It maintains optimum therapeutic window as a result drug delivery with controlled released is achieved.
- 3. Better patient compliance is achieved due to its ease of administration.
- 4. It maintains constant blood level.
- 5. Site specific drug delivery is achieved for the drugs such as furosemide and riboflavin which are formulated as floating system.²²
- 6. Over all other oral routes these are microbiologically and chemically stable.
- 7. Due to higher dose precision and lesser content variation they are the most compatible oral dosage form.
- 8. They offer the most flexible dosage form.
- 9. Better suited for large scale production.
- 10. Masking of bitter taste and bad odour by coating.
- 11. Swallowing of tablets is easy.
- 12. Lesser cost compared to other oral dosage forms.
- 13. These are the most lighter and compact.²³

DISADVANTAGES OF FLOATING BILAYER TABLETS

- 1. Increased fluid levels are required in the stomach so that the system float properly.
- 2. Drugs with solubility and stability problem in stomach cannot be formulated as floating dosage form.

- 3. Irritation producing drugs on gastric mucosa can be formulated as floating dosage form.²²
- 4. Capping is the major problem in bilayer tablets.
- 5. Separation of layer occurs due to insufficient bonding and reduction in yield occurs.
- 6. Hardness is other problem.
- 7. There are chances of cross contamination between two layers.
- 8. Due to low density and amorphous nature of some drugs compacts donot form because they resist compression.
- 9. There is less control over weight of individual layer.
- 10. Swallowing problem in case of children and unconscious patients.
- 11. Bioavailability problem occurs in case of poor wetting and less dissolution properties.²⁴
- ^{12.} Sometimes encapsulation or coating is required for the drugs that are oxygen sensitive, bitter tasting and with bad odour²⁵

Table 2: Patent on Floating Bilayer Tablet

Drug	Patent application number	Ref
Ciprofloxacin, Acyclovir, Ofloxacin	US Patent Appln 2006013876	26
Heparin and Insulin	US Patent AppIn 2008153779	27
Acyclovir,Ganciclovir,Ritonavir,Minocycline,Cimetidine,Ranitidine,Captopril,Methyldopa,Selegiline,Fexofenadine,Bupropion,Orlistat &Metformin.	US Patent 6120803	28
Ciprofloxacin	US Patent Appl 2003232081.	29
Calcitriol, combined with delayed release of a bis- phosphonate calcium resorption inhibitor such as alendronic acid and its salts and hydrates.	US Patent Appl 2007104786.	30

BILAYER TABLET

Bilayer tablets contain two layers one with immediate release layer and other with extended release layer or sustained or both layers with immediate release³¹.Two drugs can be combined in different layers of tablets and these tablets incompatible substances are also separated which helps in reducing chemical incompatibilities. Due to this reason bilayer tablets offer advantage over conventional single layered tablets. In bilayer tablets delivery rate of either single or two active pharmaceutical ingredients can be controlled. It is also beneficial to active gastric retention by forming floating bilayer tablets with different active pharmaceutical ingredient in a fixed dose combination and also to increase the life cycle of drug



product. Various forms of bilayer tablets are bilayer modified release tablets, bilayer floating tablets, bilayer bucoadhesive tablets, bilayer mucoadhesive tablet.

DIFFERENT TECHNIQUES FOR BILAYER TABLETS³²

- 1. Oros ® Push Pull Technology
- 2. L-Oros Tm Technology
- 3. DUROS Technology
- 4. Elan Drug Technologies' Dual Release Drug Delivery System
- 5. EN SO TROL Technology
- 6. Rotab Bilayer
- 7. Geminex Technology

1. Oros ® Push Pull Technology:

Two or three layer system a drug layer and push layer. Drug layer contain drug with other agents and due to this drug is less soluble. Sometimes suspending agent and osmotic agent are also added. The tablet core is surrounded by semi permeable membrane.³³

2. L-Oros Tm Technology :

Alza developed L-OROS system due to solubility problem. The system contain a drug in dissolved state in a lipid soft gel product which is produced first and then barrier membrane, after which osmotic membrane and semi permeable membrane coat is applied and is then drilled out through external orifice.³⁴

3. DUROS Technology:

This technology is also known as miniature drug dispensing system which works like a miniature syringe and release small quantity of drug consistently over a period of time. There is an outer cylindrical titanium alloy reservoir which has high impact strength due to which drug molecules inside it are protected from enzymes.³⁵

4. Elan Drug Technologies' Dual Release Drug Delivery System :

The DUREDAS[™] Technology provide combination release of drugs together and different release pattern of single drug i.e. it provides sustained release as well as immediate release.

This technology provides various advantages i.e. two drug components provide tailored release and its another benefit is that it consist of bilavered tablet technology in which it contain modified as well as immediate release pattern in one tablet. In these different controlled release are combined together. formulations Various manipulations can be done in this system as it provides enhancement in duration of sustained release formulation. Immediate release layer is first compressed followed by compression of sustained release layer. OTC controlled release analgesics were first developed using DUREDASTM technology.³⁶

5. EN SO TROL Technology:

An integrated approach is used by Shire laboratory for drug delivery system which focus on identificatior. incorporation of enhancer which is identified to form optimized dosage form in controlled release system. By this enhancement in solubility is achieved³⁷.

6. RoTab Bilayer³⁷:

a. Software:

It is modular designed software to which additional functions can be added. PC- system with 15" touch-screens is an advanced system which provides fast graphical evaluations with accurate results.

b. Working:

RoTab bilayer when using is switched to production mode. Dose and compression force is automatically regulated by adjusting filling speed and die table. Hardness is also regulated when required.

c. R and D modified technique :

R and D modified RoTab Bilayer is featured with measuring points on which there are graphical visualization and evaluation are possible. There is an additional alarm function on which punch tightness is controlled. Anytime upgration is possible which is R and D Plus.

d. R and D Plus:

R and D Plus provides improved standards in tabletting technology with all important functions such as punch tightness control, display of force displacement and tablet scraper force.

7. Geminex Technology:

In this drug delivery system at different times more than one drugs can be delivered. This technology basically increases the therapeutic efficacy of the drug by decreasing its side effects. It is useful both to industry as well as patient as in single tablet it provides delivery of drug at different rates.³⁸

8. PRODAS or Programmable Oral Drug Absorption System:

(Elan Corporation) is a multiparticulate drug delivery technology that is based on the encapsulation of controlled-release minitablets in the size range of 1.5 to 4 mm in diameter.

This technology combination represents a of multiparticulate and matrix tablet hydrophilic technologies and thus provides the benefits of both these drug delivery systems in one dosage form. Minitablets with different release rates can be combined and incorporated into a single dosage form to provide the desired release rates. These combinations may include immediate-release, delayed-release, and/or controlledrelease minitablets³⁹



Ideal properties for bilayer tablet dosage form⁴⁰

- Drug must be released in reproducible and expected manner in bilayer tablet.
- Chemical and physical stability is must.
- During product shelf life chemical stability is main concern.
- In product identification dosage form should be free from visual defects such as cracking, discolouration.

FLOATING BILAYER TABLET DEVELOPMENT

Various gastrointestinal dynamics are considered important such as small intestinal transit, gastrointestinal transit and colonic transit for the optimum working of controlled release dosage form. Rate and extent of absorption of drug at different sites helps in designing dosage form. Drugs with low oral bioavailability such furosemide, theophylline, sulphuride and albuterol offers potential for designing gastroretentive dosage form. Invention of g-scintigraphy helps in knowing various pharmaceutical and physiological factors helps in designing dosage form. Excipients play a very critical role in designing gastroretentive controlled release dosage form for example excipients which increase the sustained delivery character of drug and have bulk density of less than unity. Water soluble derivatives excipients are commonly used which shows property of swelling. Slower hydration rate polymers and polymers with increased weight usually shows good floating behaviour.⁴¹

Table 3: Floating	Bilayer	Tablet
-------------------	---------	--------

Drug	Polymers	Method of preparation	Ref
Cefuroxime Axetil	HPMC K4M, Sodium Bicarbonate, Sodium Citrate, Tulsion T-339	Direct Compression Technique	42
Metformin Hcl	HPMC K 100M, HPMC K 4M, SSG, PVP K, MCC, Sodium Bicarbonate, Iron Oxide-Red.	Direct Compression Technique	43
Trifluperazine Hcl	HPMC K100M, Carbopol 934P, Eudragit RS100, MCC, Maize Starch, Magnesium Stearate, SSG, Aerosil, Ferric Oxide Yellow.	Direct Compression Technique	44
Metoprolol Tartrate	HPMC K4M, HPMC K10M, SCMC PVP, MCC, Starch Soluble, Aerosil, Methocel K4000, Methocel K 10000 Cp, DCP.	Direct Compression Method.	45
Rosiglitazone Maleate	HPMC K 100M, SSG, CCS, Carbopol 934P, Sodium Bicarbonate.	Direct Compression Method.	46
Rantidine	HPMCK-4M, HPMC-E-15, Carbopol-934, Sodium Bicarbonate, Citric Acid.	Direct Compression Method.	47
Domneridone HPMC K100M_CCS_MCC_PVDK30_Starch_Magnesium Stearate_Talc		Wet Granulation Method Direct Compression Method.	48
Amoxicillin Trihydrate	HPMC K4M, HPMC K15M, SCMC, SSG, Starch, Magnesium Stearate, Lactose, Sodium Bicarbonate.	Direct Compression Technique.	49
Ciprofloxacin Hcl	Bicarbonate.		50
Atenolol And Lovastatin	HPMC K100M, XG, Sodium Starch Glycholate, Spray Dried Lactose (Tablettose 80)		51
Furosemide	Hpmc 4000, Hpmc 100, CMC, PEG 400, Di-Pac	Direct Compression Method.	52
Trimetazidine Dihydrochloride	Hypermellose(K-4M), Povidone K-30, Magnesium Stearate, Dicalcium Phosphate, Carbopol 971 P, SSG, Sodium Bicarbonate, Citric Acid.	Compression Method.	53
Rosiglitazone Maleate	Methocel K100M, Starch 1500, Maize Starch, DCP And Sodium Bicarbonate.	Granulation and Direct Compression Method.	54
Diltiazem Hcl	HPMC K4M, HPMC K100M, MCC, Sodium Bicarbonate, Citric Acid, HPMC E50 LV.	Direct Compression	55
Metformin And Pioglitazone	HPMC E15, HPMC K4M, Carbopol 934 P, PVP, Sodium Bicarbonate, Citric Acid.	Modified Direct Compression Technique.	56
Cefodoxime Proxetil	HPMC K100M, Carbopol 934, Sodium Bicarbonate , Lactose, HPC-HF, Tulsion T-339.	Direct Compression Technique.	57
Rifampicin And Isoniazid	HPMC K100, Sodium Bicarbonate, CP, PVP K30, B-Cyclodextrin.	Direct Compression Method.	58
Baclofen	HPMC K4M, SSG , Sodium Bicarbonate, Citric Acid	Direct Compression	59
Repaglinide And Glipizide	HPMC K4M, SCMC, SSG, MCC, SLS, PVP.	Direct Compression Method.	60
Ziprasidone Hcl And Trihexyphenidyl Hcl	HPMC K4M, HPMC K15M, Sodium Bicarbonate, Colloidal Silicone Dioxide.	Direct Compression Method.	61
Atrovastatin Calcium And Nicotinic Acid	Sodium Bicarbonate, Calcium Carbonate, SLS, Polysorbate 80.	Direct Compression Method.	62
/erapamil Hcl HPMC K 100M, HPMC K15M,Carbopol 971 P, CP, DCP, Sodium Bicarbonate, Citric Acid, SSG.		Direct Compression Method.	63
Atenolol	Psyllium Husk, HPMC K4M, Sodium Bicarbonate, PVP K30.	Wet Granulation. Direct Compression Method.	64



Drug	Polymers	Method of preparation	Ref
Trimetazidine Hydrochloride and Metoprolol Succinate	EC, HPMC K4M, HPMC K100 M, SSG, XG, PVP K30, MCC.	Wet Granulation Direct Compression Method.	65
Nizatidine	HPMC K4M, HPMC K15M, HPMC K100M, Carbopol 934, CP.	Direct Compression Method.	66
Famotidine	HPMC K100LV, HPMC K4M, Crosscarmellose, CP, SSG.	Direct Compression Method.	67
Tramadol Hydrochloride	HPMC K4M, HPMC K100M, PVP K30, Sodium Alginate, Sodium Bicarbonate, Citric Acid, MCC.	Wet Granulation Direct Compression Method.	68
Carvedilol Phosphate	HPMC K100M, Ocimum Basilicum Mucilage, Sodium Bicarbonate, MCC.	Direct Compression Method.	69
Metoprolol Tartarate	Methocel K 4000, Methocel K 15000 Cp, SCMC, PVP K30, Sodium Bicarbonate.	Direct Compression Method.	70
Metformin Hydrochloride And Sitagliptin Phosphate.	HPMC K100M, SCMC, PVP K30, Sodium Bicarbonate, CP, MCC, CCS, SSG, Pre Gelatinised Starch.	Direct Compression Method.	71
Amoxicillin And Aloe Vera Gel Powder	HPMC K4M, HPMC K100M, Avicel Ph 102, Citric Acid, Sodium Bicarbonate.	Direct Compression Method	72
Propranolol Hydrochloride	Methocel K100M, Starch 1500, Maize Starch.	Direct Compression Method.	73
Nizatidine	HPMC K4M, HPMC K15M, HPMC K 100M, Carbopol 934, Sodium Bicarbonate, Citric Acid.	Direct Compression Method	74

CHARACTERIZATION OF FLOATING BILAYER TABLETS

PRE-COMPRESSION PARAMETERS

Test	Method	Ref
1. Angle of Repose	In powder frictional forces can be measured with the help of angle of repose. Angle of repose is the maximum angle which is possible between surface of pile of powder and and horizontal plane i.e height. tan0= h/r 0=tan-1h/r Where 0 = Angle of repose h= height of pile r=radius of pile Flow property according to angle of repose is Angle of repose 25 Excellent 25-30 Good 30-40 Passable >40	75
2. Compressibility Index	The propenisity of the powder to be compressed is measured by compressibility index and it also helps in measurement of settling property and interparticulate interaction. Compressibility index (%) = $\rho t - \rho o^* 100 / \rho t$ Where ρt = Tapped density gram/ml ρo = Bulk density gram/ml	76
3. Bulk Dentistry	It is denoted by pb and is defined as mass of powder divided by bulk volume. Method: 50 cm3 of powder has been taken is passed through sieve no.20 which is the introduced in 100 ml graduated cylinder. The cylinder is allowed to tapped on hard wood surface for about 500 times.	77
4. Tapped Density	An increase in bulk density which is attained after mechanical tapping in measuring cylinder is called as tapped density. Tapped density= Weight of powder taken/ Tapped Vol	77
5. Hausner Ratio	The propenisity of the powder to be compressed is measured by hausner ratio. Interparticulate interaction and settling property can be measured by hausner ratio. Hausner ratio= Tapped density/ Bulk density Hausner ratio= Vo/Vf Where, Vo= Unsettled apparent volume Vf= Final tapped volume	76
6. Particle Size Distribution	By sieving method	32



International Journal of Pharmaceutical Sciences Review and Research Available online at www.globalresearchonline.net

POST-COMPRESSION PARAMETERS

Test	Method			
Shape of Tablet	Tablet shape is chee	ked by magnifyir	ng lens after compression.	23
Tablet Dimensions	In this three tablets are randomly taken and then their thickness and diameter are measured by vernier calliper or by using calibrated screw gauze.			79, 48, 78
Weight Variation Test	Twenty tablets are selected and weighed individually. Then the average weight and standard deviation is calculated. Test passes when not more than two tablets deviate from average weight. LIMIT OF WEIGHT VARIATION		80	
	WEIGHT	% VARIATION		
	Less than 80 mg	10%		
	80-250 mg	7.5%		
	Above 250 mg	5%		
Hardness	Expressed in kg/cm2 and it is checked using Monsanto hardness tester by randomly picking three tablets. Hardness help in knowing ability of the tablet to withstand mechanical shock during handling of tablets.			44
Friability	Ten tablets are selected and weighed and then placed in friabilator apparatus which rotate at 25 rpm speed for 4 minutes. After 4 minutes tablets are weighed again. %F=[1-(Wt/W)]*100 W – Initial weight of tablet Wt- Weight of tablet after revolution. If % Friability of tablets is less than 1% is considered acceptable.			81, 79
Tablet Density	It is an important parameter in case of floating tablets. If density is less than gastric fluid (1.004) than only the tablets will float. It is calculated using formula : $V=\pi r^2h$ d = m/v r = Radius of tablet h = crown thickness (g/cc) m = Mass of tablet			69
Disintegration Time	In this one tablet is placed in disintegration apparatus containing buffer 0.1 N HCl or PBS pH 6.8 and test is carried out at 37°C. The time taken by tablet to disintegrate is noted as disintegration time.			43
In Vitro Dissolution Studies	optimum temperat	ure i.e 37°C at	ng USP paddle apparatus by maintaining 50 rpm rotational speed. At various time d is replaced with same amount of buffer.	45
Floating Lag Time	It is the time interval taken by the tablets to start floating. It should be less than one minute. It is measured by dissolution test apparatus containing 0.1 N HCl (900ml).			82
Floating Time	It is the total time taken by which the tablets remain floating in the media.			82
Drug Content Uniformity	Ten tablets are taken and powdered equivalent weight of drug dose is taken and is transferred to volumetric flask and then buffer is added and absorbance is determined using U.V spectrophotometer.			61
Swelling Study	Initially tablet is weighed (W1) and placed in a glass beaker, containing 200 mL of 0.1 N HCl, maintained in a water bath at 37 \pm 0.5 _C. At different time intervals, the tablet is removed and the excess of liquid is carefully removed by a filter paper. The swollen tablet is reweighed (W2). The swelling index (SI) is calculated using the formula SI=Wt-W_0/W_0*100 Wt (Weight of swollen tablet) W_0 (Initial weight of tablet)			43
Gamma Scintigraphy/ X – Ray	In this technique radio opaque material is added to the dosage form which is visualised by X- rays and this technique helps in locating drug in gastro- intestinal tract and also helps to know drug passage through GIT and its gastric emptying time.			83
Specific Gravity	The displacement method is used in which benzene is used as displacing medium to determine the specific gravity of floating system			



International Journal of Pharmaceutical Sciences Review and Research Available online at www.globalresearchonline.net

FUTURE PROSPECTIVE

Drug release is the major area in the pharmaceutical research work. Through floating bilayer tablets both type of release i.e. sustained as well as immediate release can be obtained and sustained release can be increased up to 24 hours. It is also beneficial in providing gastric retention thereby increasing gastric emptying time as well as increasing bioavailability. Bilayer floating can be beneficial in diabetes as two drugs can be administered concurrently at the same time which provides better patient compliance. It provides a great opportunity in case of herbal drugs as these drugs can also be given in bilayer dosage form which provide both immediate as well as sustained effects. Drugs which has narrow absorption window such as anti- viral, antibiotic and antifungal can be given in floating bilayer dosage form.

REFERENCES

- 1. Chandrashekhar BB. Floating Systems For Oral Controlled Release Drug Delivery. Int J App Pharm 4, 2012, 1-1.
- Herbert A.Lieberman, Leon Lachman and Joseph B. Schwartz. Pharmaceutical Dosage form: Tablets, 3nd Edn, Varghese Publishing House, 1991, 293-349.
- N.K Jain. Gastro retentive Drug Delivery System. In: Garima C, Piyush G, Arvind K.B, Progress in Controlled and Novel Drug Delivery System, Vol, CBS Publishers, 2008, 76-97.
- Makwana A, Sameja K, Parekh H, Pandya Y. Advancements In Controlled Release Gastroretentive Drug Delivery System: A Review. Journal of Drug Delivery & Therapeutics2, 2012, 12-21.
- Chawla G, Gupta P, Koradia V, Bansal AK, Gastro retention: A means to address regional variability in intestinal drug absorption. Pharm.Tech 2, 2003, 50 – 68.
- Mattson S. Pharmaceutical Binders and Their Function in Directly Compressed Tablets. Acta Universitatis Upsaliensis Uppsala. 2000: 1-62.
- 7. Arora S, Ali J, Ahuja A, Khar RK, Baboota S. Floating Drug Delivery Systems: A Review. AAPS PharmSciTech 6, 2005, 47.
- Mathur P, Saroha K, Singh N, Verma S, Kumar V. Floating drug delivery system: An innovative acceptable approach in gastroretentive drug delivery. Arch. Apll. Sci. Res 2, 2010, 257-270.
- 9. Yie W Chein. Novel Drug Delivery and Delivery Systems, 2nd edn, Vol 50, informa healthcare publisher, 164- 177.
- Chandel A, Chahun K, Parashar B, Kumar H, Arora S. Floating drug delivery systems: A better approach. International Current Pharmaceutical Journal 1, 2012, 110-118.
- 11. Khan AD, Bajpai M. Floating Drug Delivery System: An Overview. International Journal of PharmTech Research 2, 2010, 2497-2505.
- 12. Christian V, Ghedia T, Gajjar V. A Review on Floating Drug Delivery System as a Part of GRDDS. International Journal of Pharmaceutical Research and Development 3, 2011, 233 – 241.
- 13. Dixit N. Floating Drug Delivery System. Journal of Current Pharmaceutical Research 7, 2011, 6-20.
- Mayur AC, Senthilkumaran K, Gangurde HH, Tamizharasi S. Floating Drug Delivery System: A Versatile Approach for Gastric Retention. International Journal of Pharmaceutical Frontier Research 1, 2011, 96-112.
- Gopalakrishnan S, Chenthilnathan A. Floating Drug Delivery Systems: A Review. Journal of Pharmaceutical Science and Technology 3, 2011, 548-554.
- Amit KN, Ruma M, Biswarup D. Gastroretentive drug delivery systems: a review. Asian Journal of Pharmaceutical and Clinical research 3, 2010, 345-349.

- 17. Mayavanshi AV, Gajjar SS. Floating drug delivery systems to increase gastric retention of drugs: A Review. Research J. Pharm. and Tech 1, 2008, 345-348.
- Tripathi P, Ubaidulla U, Khar RK, Vishwavibhuti. Floating Drug Delivery System. International Journal of Research and Development in Pharmacy and Life Sciences 1, 2012, 1-10.
- Soni RP, Patel AV, Patel RB, Patel MR, Patel KR, Patel NM. Gastroretentive drug delivery systems: A Review International Journal of Pharma World Research 2, 2011.
- Mahale GS, Derle ND. Floating Drug Delivery System: A Novel Approach. Journal of Pharmaceutical and Scientific Innovation 1, 2012, 1-6.
- Sarojini S, Manavalan R. An overview on various approaches to Gastroretentive dosage forms. Int. J. Drug Dev. & Res 4, 2012, 01-13.
- S.P Vyas, Roop K.Khar. Controlled Drug Delivery Concept and Advances, 1st Edn, M.K Jain Publisher for Vallabh Prakashan, 2002, 196-217.
- 23. Deshpande RD, Gowda DV, Mohamad N, Marambar DN. Bi-Layer Tablets- An Emerging Trend: A Review. International Journal of Pharmaceutical Science and Research 2, 2011, 2534-2544.
- 24. Sowmya C, Suryaprakash CR, Tabasum SG, Varma V. An Overview on Bi-Layer Tablets. International Journal of Pharmacy &Technology 4, 2012, 2143-2156.
- Singh PK, Kumar S, Shukla VK, GuruSharan, Verma P, Dev S. Bilayer and Floating-Bioadhesive Tablets: Innovative Approach to Gastroretension. Journal of Drug Delivery & Therapeutics 1, 2011, 32-35.
- Nirav R, Ajay T, Gaurang P, Vishal V. The Floating Drug Delivery System And IT'S Impact On Calcium Channel Blocker: A Review Article. International Journal of Pharmaceutical Research and Development 3, 2012, 107 – 131.
- Liao J, Liu P, Dinh S inventors; Emisphere Technologies, assignee. Gastric retention and controlled release delivery system. US Patent Appl US 2008153779, 2008.
- Wong SLP, Dong L, Edgren ED, Theeuwes F, Gardner IP, Jao F, Wan JJ, Inventors; Alza Corporation, assignee. Prolonged release active agent dosage form adapted for gastric retention. US Patent US 6120803, 2000.
- 29. Doshi MM, Joshi MD, Mehta .P, inventors, JB. Chemicals & Pharmaceuticals Ltd Pharmaceutical composition for controlled drug delivery system. US Patent Appl US 2003232081, 2003.
- Fleshner BM, inventor; Teva Pharmaceutical Industries Ltd, assignee. Dosage forms for immediate gastric release of a calcium transport stimulator coupled with delayed gastric release of a bisphosphonate. US Patent Appl US 2007104786, 2007.
- Dandare MS, Sarage RD, Bhaskaran S. Bilayer Tablet: A Novel Approach for Immediate Release of Telmisartan and Hydrochlorthaizide Combination. International Journal of Pharmacy & Technology 4, 2012, 3970-3983.
- Shaikh TK, Gadhave MV, Jadhav SL, Gaikwad DD. Different Techniques of Bilayer Tablet: A Review. International Journal of Universal Pharmacy and Life Sciences 2, 2012, 450-460.
- Dev A, Gopal NV , Shekar L, Ramarav B, Rao JV, Karunakar K, Surendra Y A Review of Novel Approach in Bilayer Tablet Technology. International Journal of Pharmaceutical, Biological and Chemical Sciences 1, 2012, 01 – 08.
- Panchan HA, Tiwari AK. A Novel Approach of Bilayer Tablet Technology: A Review. International Research Journal of Pharmacy 3, 2012, 44-49.
- Pujar ND, Gokani RK, Paun JS. Bilayer Tablet An Emerging Trend. International Journal of Pharmaceutical Research and Development 4, 2012, 102 – 111.
- Divya A, Kavitha K, Kumar MR, Dakshayani S, Singh J. Bilayer tablet technology: An overview. Journal of Applied Pharmaceutical Science 01, 2011, 43-47.



- Solakhia TM, Kosta AK, Agarwal S, Gupta D. Bi-Layer Tablets: An Emerging Trend. International Journal of Pharmaceutical & Biological Archives 3, 2012, 499-506.
- Parnapalli Mand Arshad BK. Recent Apporaches In Bilayered Technology: Review. International Journal of Pharmaceutical Science and Research 3, 2012, 4681-4688.
- Patwekar SL, Baramade MK. Controlled Release Approach To Novel Multiparticulate Drug Delivery System. International Journal of Pharmacy and Pharmaceutical Sciences 4, 2012, 757-763.
- 40. Asha S, Senthil K, Parthiban S. Bilayer Floating Tablet A Review. Indian Journal of Pharmaceutical Science & Research 3, 2013,1-8.
- 41. Singh BN, Kim KH. Floating drug delivery systems: an approach to oral controlled drug delivery via gastric retention. Journal of Controlled Release 63, 2000, 235–259.
- 42. Dhumal RS, Rajmane ST, Dhumal ST, Pawar AP. Design and Evaluation of bilayer tablets of Cefuroxime axetil for bimodal release 65, 2006, 812-816.
- 43. Chandira RM, Palanisamy P, Jayakar B. Formulation and Evaluation of Bilayered Floating tablets of Metformin Hydrochloride. International Research Journal of Pharmacy 3, 2012, 257-266.
- Gahiwade HP, Patil MV, Thakare BW, Vinod MT, Patil VR. Formulation and In-vitro evaluation of Trifluperazine Hcl bilayer floating tablets. International Journal of Pharma and BioScience 2, 2012, 166-172.
- 45. Narendra C, Srinath MS, and Ganesh B. Optimization of Bilayer Floating Tablet containing Metoprolol Tartrate as a Model Drug for Gastric retention. AAPS PharmaSciTech 7, 2006, 1-17.
- Patil SS, Hiremath D, Basha KM, Udupi RH. Design and In-vitro evaluation of Gastroretentive bilayer floating tablets of Rosiglitazone Maleate. International journal of Pharmaceutical and biological archives 3, 2012, 204-210.
- 47. Kumar PD, Rathnam G, Prakash CR, Saravanan G, Karthick V, Selvam PT. Formulation and characterization of bilayer floating tablets of Rantidine. Rasayan J.Chem 3, 2010, 368-374.
- Kumar MV, Krishnarajan D, Manivannan R, Parthiban KG. Formulation and evaluation of bi-layer domperidone floating tablets. International journal of Pharmaceutical sciences and Research 2, 2011, 2217-2225.
- 49. Patil DM, Pathade PA, Bairagi VA. Design and evaluation of bilayer floating tablets of amoxicillin trihydrate. International journal of research in Pharmaceutical sciences 2, 2011, 366-372.
- Patel D, Mahajan AK, Patel A, Gashadiya R, Patel A, Pandya T. Formulation and evaluation of Bilayer floating tablets for gastric retention. International journal of Pharmaceutical Research and Bio-science 2, 2012, 191-214.
- 51. Kulkarni A, Bhatia M. Development and evaluation of Regioselective bilayer floating tablets of Atenolol and Lovastatin for Biphasic release profile. Iranian Journal of Pharmaceutical research 8, 2009, 15-25.
- 52. Uzdemir N, Ordu S, Ozkan Y Study of floating dosage form of furosemide: in-vitro and in-vivo evaluation of bilayer tablet formulation, Drug Dev Ind Pharma 26, 2000, 857-866.
- 53. Bisawal B. Design and evaluation of Trimetazidine Dihydrochloride floating bilayer M.R tablets. International research journal of Pharmacy 2, 2011, 92-97.
- Sonara GS, Jaina DK, Dhananjay. Preparation and *in vitro* evaluation of bilayer and fl oating-bioadhesive tablets of rosiglitazone maleate. Asian Journal of Pharmaceutical Sciences 2, 2007, 161-169.
- 55. Narayana CR, Bera D, Sakhia D, Manavardia K, Shetty NG. Formulation and evaluation of bilayer floating tablets of Diltiazem Hydrochloride for bimodial release. International Journal of Research in Pharmaceutical Sciences 3, 2012, 301-306.
- Goswami L, Mukhopadhyay S, Durgapal S. Formulation and evaluation of combined floating bilayer tablet of metformin and pioglitazone. Journal of Pharmacy Research 4, 2011, 645-646.

- 57. Borkar SN, Suresh R, Sawant VA, Shende VS, Mokale VJ, Dama G. An Approch to Formulate Bilayered GastroRetentive Floating Drug Delivery System of Cefpodoxime Proxetil. International Journal of ChemTech Research 2, 2010, 1229-1242.
- Udhayakumar T, Vasudevan M. Novel Sustained Release Swellable Bioadhesive Floating Gastroretentive Drug Delivery System of Bilayer Tablets Containing Rifampicin and Isoniazid. International Journal of Pharmaceutical Sciences Letters 1, 2012, 21-24.
- Krishnarajan D, Dhumal R, Manivannan R, Parthiban KG, Chandra S. Formulation And Evaluation Of Baclofen Bilayer Floating Tablets Using HPMC K4M As Release Retardant Polymer. Deccan Pharma Journal Series 2, 2011, 8-16.
- 60. Solanki PD. Formulation, Evaluation and Optimization of Bilayer Floating Tablet of Repaglinide and Glipizide. International Journal for Pharmaceutical Research Scholars 1, 2012, I-3.
- Dinakaran SK, Formulation and evaluation of bi-layer floating tablets of ziprasidone HCl and trihexyphenidyl HCl, Brazilian Journal of Pharmaceutical Sciences 4, 2011, 545-555.
- 62. Anusha K, Murthy TEGK. Formulation and evaluation of bilayer floating tablet of Atorvastatin calcium and Nicotinic acid. Chem Pharm Bull (Tokyo) 56, 2008, 1455-8.
- 63. Londhe S, Gattani S, Surana S. Development of Floating Drug Delivery System with Biphasic Release for Verapamil Hydrochloride: *In vitro* and *In Vivo* Evaluation. Journal of Pharmaceutical Science and Technology 2, 2010, 361-367.
- 64. Negi JS, Khanduri P, Trivedi A, Negi V, Vinod Singh V. Effect of Psylium Husk on Floating Behaviour Of Atenolol Bilayer Tablets. Pharmacie Globale 4, 2011, 1-4.
- Santhanalakshmi G, Elango K, Kumar RK, Farheen F. Formulation and Evaluation of Bilayer Floating Tablets of Trimetazidine hydrochloride and Metoprolol succinate. Ind J Pharm Edu Res 46, 2012, 259-264.
- 66. Madan J, Avachat A, Banode S, Dang M. Formulation and evaluation of a bilayer floating drug delivery system of nizatidine for nocturnal acid breakthrough. Ars Pharm 53, 2012, 09-14.
- 67. Barhate SD, Rupnar Y, Rahane R , Patel MM. Formulation Optimization Of Bilayer Floating Tablet Of Famotidine 1, 2010, 613-621.
- Keerthi SP, Reddy C, Udupi RH, Doddayya H. Formulation and In-Vitro Evaluation of Bilayer Floating tablets of Tramadol Hydrochloride. Int. J. Drug Dev. & Res 4, 2012, 335-347.
- Chaudhari S, Bawaskar M, Shirsat A. Formulation and Evaluation of bilayer Floating tablets of Carvedilol Phosphate. Journal of Drug Delivery and Therapeutics 2, 2012, 9-19.
- Tagde P, Jain N, Pathak AK. Formulation & Evaluation Of Bilayer Floating Tablets Of Metoprolol Tartrate. International Journal of Biomedical and Advanced Research 03, 2012, 122-128.
- Kumar GH, Jaganathan K, Kumar VS, Perumal P. Formulation And In Vitro Evaluation Of Bilayer Floating Tablets Of Metformin Hydrochloride And Sitagliptin Phosphate.International Journal of Advanced Pharmaceutics 2, 2012, 64-81.
- Ranade AN, Wankhede SS, Ranpise NS, Mundada MS. Development of Bilayer Floating Tablet of Amoxicillin and Aloe vera Gel Powder for Treatment of Gastric Ulcers. American Association of Pharmaceutical Scientists PharmaSciTech 13, 2012, 1518-1523.
- 73. Yadav A, Jain DK. Formulation development and in vitro characterization of bilayer and floating-bioadhesive tablets of propranolol hydrochloride. Asian Journal of Pharmacy and Life Science 1, 2011, 2-12.
- 74. Madan J, Avachat A, Banode S, Dangi M. Formulation and evaluation of a bilayer floating drug delivery system of nizatidine for nocturnal acid breakthrough. ArsPharm 53, 2012, 09-14.
- 75. C.V.S Subrahmanyam. Textbook of Physical Pharmaceutics. N.K Jain Publisher for Vallabh Prakashan, 11th edition, 215-224.



- 76. Sinko P.J, Martin's Physical Pharmacy and Pharmaceutical Sciences. Published by Wolters Klwner Health Pvt. Ltd, New Delhi 5, 2007, 553-559.
- 77. The United States Pharmacopeial Convention. Stage 6 Harmonization Official December 1,2012, 616.
- Pranjal KS, Shukla VK, Easwari TS, Sanjoo KRC, Alok NS, Saurabh S. Formulation Development And Evaluation of Mucoadhesive Oral Dosage Form Containing Clarithromycin Using Different Mucoadhesive Polymers. International Journal of Pharmaceutical Science And Health Care 2, 2012, 159-171.
- 79. Singh BN, Kim KH. Floating drug delivery systems an approach to oral controlled drug delivery via gastric retention, J Control Rel 63, 2000, 235-59.

- 80. Indian Pharmacopoeia.2nd edn, Published by the Controller Publication, Delhi, 1996, 736.
- 81. The United States Pharmacopoeia, United states Pharmacopoeial convention, Inc., Rockville, MD, 2000:1944.
- Lokendra PS, Rakesh KS, Deepak GU, Vijay KC, Viral KR, Kamini SV. Floating effervescent tablet: A Review. Journal of Pharmaceutical and Biomedical Sciences 5, 2011.
- Bharti N, Singh K, Bhandari N, Pooja S. Recent New Developments of Gastroretentive Drug Delivery System: A Review. International Research Journal of Pharmaceutical and Applied Sciences 2, 2012, 31-38.

Source of Support: Nil, Conflict of Interest: None.

