Review Article



APPLICATIONS OF PEPTIDE COUPLING REAGENTS – AN UPDATE

Prasad KVSRG, Bharathi K and Haseena Banu B^{*}

Institute of Pharmaceutical Technology, Sri Padmavathi Mahila VisvaVidyalayam (women's university), Tirupati, A.P, India. *Corresponding author's E-mail: luckyaftab2002@gmail.com

Accepted on: 01-02-2011; Finalized on: 01-05-2011.

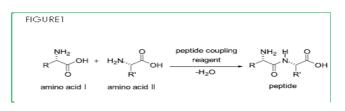
ABSTRACT

Peptide synthesis includes a wide range of techniques and procedures that enable the preparation of molecules ranging from small peptides to large proteins. This review focuses on the coupling reagents and major advances that have had a great impact in the field of peptide synthesis. Coupling reagents have gained substantial popularity in peptide coupling reactions involving formation of azide, mixed anhydride and acid halide intermediates. Another significant development in the field of peptide coupling reactions is the discovery of the racemisation suppressants. Racemisation can occur at C-terminal amino acid residue in the course of a coupling reaction due to the ionization of the α -hydrogen and the formation of an oxazolone intermediate. A peptide coupling reagent with an appropriate racemisation suppressing agent assures suppression of the undesired racemisation and other side reactions.

Keywords: Peptides, peptide coupling reagents, carbodiimides, phosphonium-based reagents, uranium reagents.

INTRODUCTION

A key step in the peptide production process is the formation of the peptide bond. This requires the activation of a carboxylic acid, which is usually carried out using the peptide coupling reagents. The peptide linkage between two amino acid segments is one of the most important reactions in organic and bioorganic chemistry. Many different strategies have been devised for selective amide bond formation from a carboxylic acid and an amino group, usually involving protection, activation, coupling and deprotection steps.¹⁻¹²To ensure specific coupling between the required carboxyl and amino groups, a range of protecting groups have been developed which can be selectively introduced and removed.¹³⁻¹⁵ In recent years, peptide coupling reactions have been significantly advanced in accordance with the development of new peptide coupling reagents in organic synthesis. The development of new peptide coupling reagents has been steadily accelerated in the past few years.DCC as a peptide-coupling reagent has particularly attracted organic chemists in their synthesis of complex molecules. Moreover, the development of onium-type coupling reagents has made the incorporation of sterically hindered amino acids including N-methylated and α, α dialkylated amino acids smoothly into the corresponding peptides possible. In some cases, racemisation suppressants are also used as additives to the peptide coupling reagent. The additive plays a role as not only a racemisation suppressor but also as a rate enhancer.¹⁶⁻²⁸ This review evaluates advantages, disadvantages, and effectiveness of newly developed peptide coupling reagents. Different types of coupling reagents include phosphonium, uronium, immonium, carbodiimide, imidazolium, organophosphorous, acid halogenating and other coupling reagents, according to the structural similarity.



PEPTIDE COUPLING REAGENTS

Carbodiimides

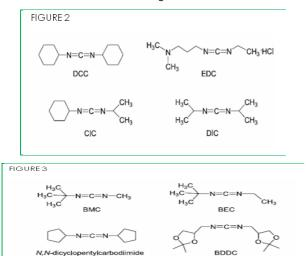
Dicyclohexylcarbodiimide (DCC) and diisopropylcarbodiimide (DIC) are commonly used to prepare amides, esters and acid anhydrides from carboxylic acids. DCC was first reported by Sheehan.²⁹⁻³²

Applications and Advances

- Carbodiimides have dramatically expanded their scope with the aid of various additives such as HOPO, HOAt, HODhbt and more recentlyHOCt.
- The coupling reaction between the aminobaccatin and oxazoline was achieved by using DCC/DMAP to provide the desired product in good yield.
- Maryanoff successfully constructed the macrocycle in a cyclic pentapeptide, cyclotheonamide A, employing DCC/HOBt, in 47% yield.³³⁻³⁵
- Boger applied EDC/HOBt to the synthesis of the vancomycin aglycon AB ring system. ^{36,37}
- In Fmoc solid-phase peptide synthesis, the DIC/additive method was investigated in various conditions by changing the additive, base, and solvent. Carpino demonstrated that DIC/HOAt was superior to DIC/other additives. ³⁸
- Further variations of the carbodiimide such as BMC, BEC, and N,N-dicyclopentylcarbodiimide were reported. Rapoport developed the hydrophilic sidechain-containing carbodiimide, BDDC, in 1994.³⁹



- BDDC in THF, DMF, or toluene gave a reasonable yield for the coupling reaction with a Boc-protected amino acid and the by-product was easily removed by an acid wash. A combination method using carbodiimides with appropriate activators has been widely applied in peptide coupling reactions since the pioneering work by Bodanszky with pnitrophenol.⁴⁰
- Active esters can be produced from activators such as N-hydroxyphthalimide, and Nhydroxysuccinimide. ^{41,42} As an example, the HOSu/DCC method was used in the synthesis of the peptidyl nucleoside antibiotic, polyoxin J.
- The hexadecameric tandem repeat H-(AlaAlaLysPro)4-OH was synthesized in good yield from the corresponding Tfc esters using di-Tfccarbonate, thus obviating the need to use DCC.⁴³



Advantages

- These reagents can also convert primary amides to nitriles, which can be useful in organic synthesis.
- Dicyclohexylurea, the byproduct formed from DCC, is nearly insoluble in most organic solvents and precipitates from the reaction mixture as the reaction progresses.
- DCC is very useful in solution phase reactions. It is not appropriate for reactions on resin.
- DIC is used instead in solid phase synthesis since the urea byproduct is more soluble and will remain in solution.
- In certain applications, such as modifying proteins, ••• ethyl-(N', N'-dimethylamino) propylcarbodiimide hydrochloride (EDC) is used. This carbodiimide reagent and its urea by-product are water soluble, so the byproduct and any excess reagent are removed by aqueous extraction. In peptide of synthesis, adding an equivalent 1hydroxybenzotriazole (HOBt) minimizes this problem.

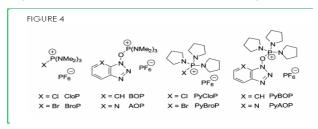
- Since the ureas from DIC and CIC were relatively soluble in CH₂Cl₂, these reagents were more suitable for solid-phase peptide synthesis than DCC.
- Carbodiimide reagents have been widely used in peptide synthesis because they show a moderate activity and they are reasonably cheap.

Drawbacks

It gives troublesome side reaction of asparagine and glutamine residues in peptide synthesis. Carbodiimide activation of amino acid derivatives often causes a partial racemization of the amino acid.⁴⁴

PHOSPHONIUM-BASED REAGENTS

To avoid the racemization and side reactions that can occur with carbodiimide reagents, many alternative reagents were developed to generate OBt esters in situ.⁴⁵ Castro introduced CloP and BroP as peptide coupling reagents with noticeable racemisation in Young's test.⁴⁶⁻⁴⁸



Applications and Advances

- After HOBt was discovered as a racemisation suppressant, a new CloP-HOBt combined coupling reagent, known as BOP, was introduced.⁴⁹⁻⁵¹ BOP is a non-hygroscopic crystalline compound which can easily be prepared in large quantities.
- Schreiber reported the use of BOP in the ring closure of 12- membered tetrapeptides such as trapoxin B. Schmidt's pentafluorophenyl ester protocol gave unsatisfactory results.⁵²
- Later, PyCloP, PyBroP, and PyBOP were introduced, where the dimethylamine moiety was replaced by pyrrolidine.^{53,54} These reagents could avoid the generation of poisonous hexamethylphosphoramide (HMPA) by-product.

Advantages

- BOP does not generate asparagine and glutamine dehydration byproducts and racemization is minimal BOP is also useful for preparing esters under mild conditions.
- (Benzotriazol-1-yloxy) tripyrrolidino phosphonium hexafluorophosphate couples amino acids as efficiently as BOP, but the by-products are less hazardous. Coupling reactions are rapid, being nearly complete within a few minutes.
- Bromotripyrrolidinophosphonium hexafluoro phosphate is a more reactive coupling reagent. It is especially useful in difficult coupling, such as



coupling N-methyl amino acids or α, α -dialkylglycines, where other coupling reagents are inefficient.

Drawback

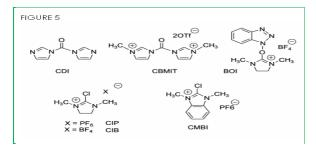
BOP must be handled with caution as highly carcinogenic hexamethylphosphoramide is formed as a byproduct in coupling reactions.

IMIDAZOLIUM REAGENTS

The search for better coupling reagents based on DCC led to the development of CDI. $^{\rm 55}$

Applications and Advances

- Kiso developed modified imidazolium reagents, BOI, and its precursor, CIP, as new peptide coupling reagents and, later, as new esterification reagents to avoid the toxic HMPA by-product of the BOP reagent.⁵⁶
- The efficiency of CIP was also evaluated in peptide coupling reactions between sterically hindered α, αdialkylated amino acids. The CIP/HOAt combined coupling reagents showed the best result in the formation of a dipeptide, Cbz-Aib-Aib-OMe, compared with PyBroP, TODT, TOTT, and CIP alone.
- Recently, Kato has reported the synthesis of analogues of a gastroprokinetic agent, mosapride, using CDI.⁵⁷
- Xu also introduced a thiazolium-type reagent, BEMT.^{58,59} The mechanism of BEMT may involve the sequential conversion of a carboxylic acid of an amino acid into the corresponding acyloxythiazolium salt and then to the acid bromide, leaving N-ethyl-4-ethylthiazolidone as the byproduct. The efficacy of BEMT and BEP was elegantly demonstrated in fragment coupling reactions containing N-alkylated amino acids during the synthesis of the immunosuppressive cyclosporin O.⁶⁰
- More recently, Wischnat has introduced the crystalline and non-hygroscopic BMTB as a new peptide coupling reagent. BMTB was produced by alkylation of its precursor with methyl bromide (MeBr), while BEMT was prepared with triethyloxonium tetrafluoroborate (Et3OBF4) from the common intermediate.⁶¹



Advantages

Rapoport introduced a new imidazolium reagent, CBMIT, by bismethylating CDI with methyl triflate.⁶² CBMIT is particularly useful in peptide coupling reactions with sterically hindered amino acids such as Val or Aib, and showed no sign of racemisation in the presence of CuCl2 or Cu(OTf)2.

Drawbacks

CBMIT is moisture sensitive and should be handled in the air for a very short period of time. Due to the polarity of CBMIT, the choice of solvent is restricted to polar solvents such as nitro methane. 63

ORGANOPHOSPHOROUS REAGENTS

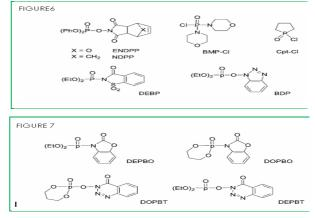
Since the mixed carboxylic-phosphoric anhydride method was first proposed in peptide chemistry by Yamada using DPPA from diphenylphosphorochloridate and sodium azide, various organophosphorous compounds have been developed as new peptide coupling reagents.⁶⁴

Applications and Advances

- This method usually gave a higher regioselectivity towards nucleophilic attack by the amine component than a mixed carbonic anhydride method.⁶⁵ DPP-CI was first introduced.⁶⁶
- Shortly after, Palomo-Coll developed BOP-CI and it quickly became popular in practical applications. BOP-CI was well known as a powerful reagent for peptide coupling reactions involving N-alkylamino acids.^{67,68}
- Brady applied an improved DPPA technique, in which the triethylamine base was replaced by sodium bicarbonate, in the macrocyclisation step during the synthesis of a cyclic hexapeptide analogue of somatostatin.⁶⁹
- The DPPA/NaHCO3 method was also employed for the 32-membered macrocyclisation of (2)sandramycin.⁷⁰ The key advantage of the use of this method relied on the insolubility of NaHCO3 in the reaction medium, where a mild reaction condition was required.DECP was easily prepared by the reaction of triethyl phosphite with cyanogen bromide.^{71,72}
- Itoh reported the synthesis of N 5-substituted glutamine analogues, which displayed potent antitumour activities against MTX-resistant tumours by inhibition of dihydrofolate reductase, using several coupling reagents including DECP and compared their results.⁷³
- On the other hand, DECP was useful for more nucleophilic amines containing electron-donating substituents in an aromatic ring, whereas phosphorus trichloride was effective for less nucleophilic amines.



- One of the notable variations in organophosphorous reagents was the development of the phosphinic acid derivatives.
- In the macrocyclisation step during the synthesis of the cyclooctadepsipeptide, PF1022A, BOP-CI gave a high yield (87%) with negligible racemisation, whereas the Pfp active ester or EDC/HOBt method gave only moderate yields (28 and 59%, respectively).⁷⁴
- FDPP has been widely used as a new coupling reagent in macrocyclisation since its development.⁷⁵
- Shioiri employed FDPP for the synthesis of a cyclic depsipeptide, alterobactin A, containing two types of noncoded amino acids such as L-threo-bhydroxyaspartic acid and (3R, 4S)-4, 8-diamino-3hydroxyoctanoic acid.
- Cyclisation between Gly and b-OH-Asp was accomplished with FDPP in 53% yield for 2 steps. The choice of glycine as the C-terminal residue in the macrocyclisation gave the synthetic advantages of non-epimerisation and non-steric hindrance. ⁷⁶ When the hydroxyl group of the eastern hemisphere was not protected prior to the macrocyclisation, an aspartimide derivative was formed as the byproduct.
- Modification of DPPA led to the development of thiophosphinic-type coupling reagents such as MPTA and MPTO.⁷⁷
- As DPPA is an oil, these reagents are crystalline and stable for long-term storage. Since MPTA generated a carbamoyl azide or urea derivative as the by-product, Ueki introduced MPTO, in which the azide group of MTPA was replaced by a 2-oxazolone group. When the coupling conditions were compared for the Cyclisation of H-D-Trp-DGlu (OBn)-Ala-D-Val-Leu-OH, MPTA/HOBt/ DIEA gave 84% yield (,0.1% of epimer) in 8 h and MPTO/HOBt/ DIEA gave 78% yield (,0.1% of epimer) in 3 h, whereas DPPA/HOBt/DIEA gave only 66% yield in 3 days (6.0% of epimer).
- In addition to the earlier development of organophosphorous reagents, a great deal of effort has been focused on creating various coupling reagents of a similar kind. For example, NDPP, Cpt-Cl, BMP-Cl, DEBP, BDP, bis(o-itrophenyl)phenyl phosphonate, (5-nitro-pyridyl)-diphenyl phosphinate, diphenyl 2-oxo-3-oxazolinyl phosphonate, and 1,2benzisoxazol-3-yl diphenyl phosphate were prepared by various research groups.
- More recently, Ye developed DEPBO, DOPBO, DOPBT, and DEPBT.⁸⁵ DEPBT derived from DEPC and HODhbt was evaluated against other peptide coupling reagents and gave good results in segment coupling reactions.⁸⁶



Advantages

DEPBT was efficient for the synthesis of N-protected peptide alcohols and N-Glycopeptides.⁸⁷ When DEPBT was used as the coupling reagent, the carboxylic group selectively reacted with the amino group in the presence of unprotected hydroxyl functional groups.

ACID HALOGENATING REAGENTS

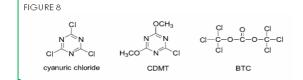
Acid chlorides

The acid chloride method was first introduced to peptide chemistry by Fisher. Since then, chlorination of amino acids was carried out with various chlorinating reagents such as pivaloyl chloride, phthaloyl dichloride, thionyl chloride and oxalic chloride.⁸⁸⁻⁹⁴The acid halide technique is frequently recommended in peptide coupling reactions of extremely hindered amino acids.

Applications and Advances

- Gani reported the synthesis of cis-peptidyl prolyl peptide mimetics. The coupling reaction between proline and methyl hydrazide was achieved with IBCF in 74% yield. However, when the steric bulkiness of the N-substituent in the hydrazide was increased, a more powerful activation of the carboxylic acid was required. Thionyl chloride in pyridine was applied to the coupling reactions for this purpose.
- Other useful acid halogenating reagents are cyanuric chloride and CDMT.^{95,96}
- Due to the weak basicity of the triazine moiety, the by-product and excess coupling reagent were easily removed by washing with dilute acid.
- Gilon has recently reported the use of BTC as a chlorinating reagent in solid-phase peptide synthesis. 97-99
- Coupling reactions mediated by BTC gave good results for Fmoc-amino acids containing acid-labile side-chains. Since NMP reacted with BTC to form the chloroiminium ion and led to racemisation, inert solvents such as THF or dioxane were required.





Acid fluorides

Since amino acid fluorides showed a better stability towards moisture and acid-labile functional groups than amino acid chlorides, several acid fluorinating reagents were developed. Cyanuric fluoride easily converted amino acids into the corresponding acid fluorides.¹⁰⁰

Applications and Advances

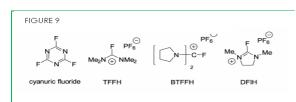
- Danishefsky elegantly applied the acid fluoride method to the peptide coupling reaction in the crucial chain-elongation step during the synthesis of a potential MDR reversal agent, 5-Nacetylardeemin.¹⁰¹
- The most notable advance in acid halogenations has been the development of fluoroformamidinium salts. Carpino reported TFFH, BTFFH, and DFIH as new acid fluorinating reagents which act by in situ generating amino acid fluorides in peptide coupling reactions.¹⁰²
- BTFFH may be more useful than TFFH due to its lack of toxic by-product forming ability.¹⁰³
- Han applied the acid fluoride method to the synthesis of a 14-membered cyclic enamide, the key intermediate of C3- epimauritine D.¹⁰⁴
- The in situ-generated acid fluoride with TFFH in the presence of HOAt successfully afforded the desired macrolactam in 75% yield for 2 steps, while the corresponding Pfp activated ester gave none of the product. ¹⁰⁵⁻¹⁰⁸

Advantages

For sterically hindered amino acids, such as Deg, MeAib and Iva, the acid fluoride method gave excellent yields in peptide coupling reactions.¹⁰⁹ These fluorinating reagents are especially useful for His and Arg because the corresponding amino acid fluoride intermediates are not stable on shelf storage.

Drawbacks

Nonetheless, an amino acid chloride-bearing acidlabile protecting group can be easily racemised to the oxazolone so that the practical application of the acid chloride is restricted, despite its high reactivity and low cost.



URONIUM REAGENTS

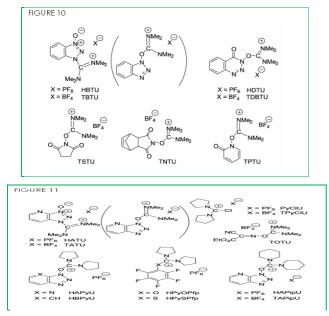
Gross introduced HBTU as the progenitor of uronium reagents.^{110,111} Since then, various analogues of HBTU have been prepared and investigated by Knorr.¹¹²

Applications and Advances

- The tetrafluoroborate or hexafluorophosphate anion is generally used as the non-nucleophilic counterion in uronium reagents.^{113,114} TSTU and TNTU were recognised as useful peptide coupling reagents in aqueous reactions.
- The hematoregulatory SK&F 107647 was synthesized from the corresponding Glp-Glu(OBn)-Asp(OBn)-OH and DAS- [Lys(Z)-OBn]2 by using TDBTU as the peptide coupling reagent in a purity of .97% in a Kgscale synthesis. Other coupling reagents were not as effective as TDBTU.^{115,116}
- HOAt-based reagents such as HATU, HAPyU, and TAPipU were more effective than TBTU or BOP. Marchelli reported a successful optimisation of the coupling condition using HATU/collidine in the synthesis of PNA analogues both in solution and in the solid phase.¹¹⁷
- The structural modification of HBTU provided several new peptide coupling reagents of same types with good activity.¹¹⁸⁻¹²¹
- Firstly, alteration on the HOBt moiety generated HATU, TATU, and TOTU. Secondly, alteration on the O -uronium moiety gave HBPyU. Thirdly, alteration on both HOBt and O-uronium moieties resulted in PyClU, TPyClU, HAPyU, HPyOPfp, HPySPfp, HAPipU, and TAPipU. HATU, the N-guanidium salt of HOAt, has been recently utilised in the macrocyclisation of complicated molecules.¹²²⁻¹²⁴
- Danishefsky reported the total synthesis of himastatin, which structurally consisted of the biaryl linkage connecting the two identical subunits.¹²⁵
- Giralt and Lloyd-Williams applied HATU and improved the synthetic procedure of dehydrodidemnin B, based on an earlier total synthesis of didemnins.^{126,130}
- Albericio and Kates investigated the onium salt-based coupling reagents. The difference in activities of these compounds could be explained by the hydrogen bond from the additional nitrogen atom of HOAt, stabilising the activated ester intermediate via the anchimeric assistance effect.¹³¹
- The reactivity pattern of these reagents was confirmed during the synthesis of a dipeptide, Fmoc-Deg-Phe-OFm.

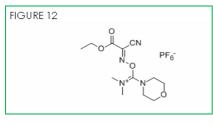


International Journal of Pharmaceutical Sciences Review and Research Available online at www.globalresearchonline.net



Third generation of Uronium-type coupling reagent

- COMU is a third generation of uronium-type coupling reagent based on ethyl 2-cyano-2-(hydroxyimino) acetate (Oxyma) as well as a morpholino carbon skeleton. The presence of the morpholino group has a marked influence on the solubility, stability and reactivity of the reagent.
- COMU performed extremely well in the presence of only 1 equiv. of base, thereby confirming the effect of the hydrogen bond acceptor in the reaction.
- The by-products of COMU are water soluble and easily removed, making it an excellent choice of coupling reagent for solution-phase peptide synthesis
- Finally, COMU shows a less hazardous safety profile than benzotriazole-based reagents, such as HATU and HBTU, which in addition exhibit unpredictable autocatalytic decompositions and therefore a higher risk of explosion.
- Furthermore, in contrast to benzotriazole-based reagents, COMU is significantly less likely to cause allergic reaction. ¹³²⁻¹³⁵

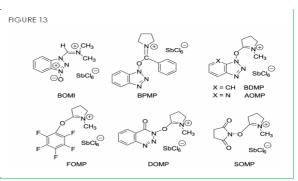


IMMONIUM REAGENTS

Xu designed new immonium reagents by modifying known uronium reagents.¹³⁶⁻¹³⁸ The structural distinction of immonium reagents is the replacement of the amino group of the central carbon atom in uronium reagents with hydrogen, an alkyl, or an aryl group.

Applications and Advantages

- BOMI and BDMP showed a higher reactivity than other immonium reagents such as AOMP, FOMP, DOMP, BPMP, and SOMP for the synthesis of a tripeptide.¹³⁹
- Interestingly, immonium reagents gave better results than uronium compounds such as HAPyU and HBPyU, presumably due to the fact that resonance stabilisation of uronium reagents from the amine substituent on the central carbon atom contributed to the retardation of reactivity and such a nitrogen atom was not available in the immonium reagents.
- A suitable base for the immonium reagents was found to be 2,6-lutidine in THF or MeCN. BOMI was applied to the synthesis of an oligopeptide, Leuenkephalin, both in solution and in the solid phase.



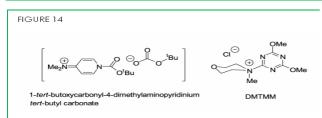
PYRIDINIUM AND OTHER COUPLING REAGENTS

Mukaiyama introduced pyridinium reagents such as BMPI and CMPI to peptide chemistry.¹⁴⁰⁻¹⁴² CMPI was applied to the synthesis of a b-lactam carbacepham skeleton.

Advances

- Recently, Xu reported novel pyridinium reagents such as BEP, FEP, BEPH, and FEPH. ^{143,144}
- Tetrafluoroborate or hexachloroantimonate was chosen as the nonnucleophilic counterion to improve the solubility of the pyridinium reagents, compared to Mukaiyama's reagents. BEP was applied in the synthesis of a tetrapeptide fragment of cyclosporin A and a pentapeptide moiety of dolastatin 15.
- Datta applied (Boc)₂O/DMAP to peptide coupling reactions in the presence of pyridine. ¹⁴⁵ The (Boc) ₂O-mediated coupling reaction gave the dipeptide in good yield with very little racemisation comparable to DCC/HOBt method. This method was efficient in terms of its low cost, non-toxicity, and stability on storage compared with other coupling reagents.
- Taddei reported DMTMM, which was derived from CDMT and NMM, as a new coupling reagent, and has applied it to solid-phase synthesis.¹⁴⁶





Racemisation suppressants

Ko nig and Geiger first reported the use of HOBt as a racemisation suppressant in peptide coupling reactions with carbodiimide coupling reagents.¹⁴⁷ With this technique, additives such as HOBt, HOAt, HODhbt, N-hydroxytetrazole, HOCt, and PTF have roles in not only suppressing racemisation, but also enhancing the reactivity. HODhbt has been limited in its widespread adoption due to the side reaction of ring opening.

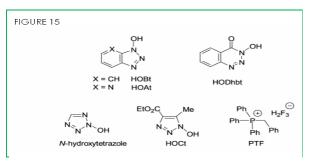
HOAt has been reported to be more efficient than HOBt because of an Anchimeric assistance effect caused by the pyridine ring.¹⁴⁸ Later, N-hydroxytriazoles and N-hydroxytetrazole were examined for their coupling efficiency.¹⁴⁹ Ramage reported the coupling reaction of dipeptide with DIC and the newly designed HOCt for a racemisation study. Racemisation with DIC/HOCt activation was negligible for all amino acids except histidine.^{150,151}

More recently, Carpino and Henklein reported polyhydrogen fluoride additives, Py(HF)n. For example, the efficiency of the Coupling reaction for HBTU combinated with PTF was as good as HATU.

Unfortunately, PTF was unsuitable for phosphonium or organophosphorous reagents due to the high strength of the P–F linkage. For inorganic additives, the lowest level of racemisation was occasionally found in the presence of $CuCl_2$ combined with various coupling reagents.¹⁵¹

However, the improvement in yield was not sufficient by addition of $CuCl_2$. In addition, the Cu (II)-based complexes, Cu (OBt)₂ and Cu(OAt)₂ also showed the ability to function as racemisation suppressants.¹⁵²

The choice of base is also important in peptide coupling reactions. Tertiary amines such as DIEA and NMM have been considered as practically useful bases in peptide synthesis due to the non-nucleophilic property of the base itself.



Some Coupling procedures using different coupling reagents

Standard DIC/HOBt Coupling

Suspend the resin in dichloromethane (DCM, 10 mL per gram resin). Dissolve 5 equivalents (based on resin substitution) in DMF (approximately 1 ml/g of amino acid derivative). Dissolve 5.5 equivalents (based on resin substitution) of HOBt in DMF (minimum volume necessary for complete solution). Add the amino acid solution and the HOBt solution to the resin suspension. Shake the mixture at room temperature under inert gas. Monitor the reaction using the ninhydrin test. When the ninhydrin test is negative, filter and washes the resin three times with DMF, three times with DIC, then three times with either methanol or DCM. If the Ninhydrin test is not negative within four hours, repeat the coupling procedure.

Coupling with EDC

Dissolve the N-protected amino acid and the amino acid ester to be coupled in Dichloromethane (DCM).Cool the mixture in an ice bath. Add 1.2 equivalents of EDC and stir the mixture. When the reaction is complete, wash the mixture with water to remove excess EDC and urea byproduct. Dry the organic phase over sodium sulfate, filters, and evaporate to obtain the crude product.

Coupling with BOP

Dissolve 2.0 equivalents (based on resin substitution) of the protected amino acid in DMF (5 mL/g of resin) and add to the resin. Add 2.0 equivalents (based on resin substitution) of 1.0 M BOP solution and 4.0 equivalents (based on resin substitution) of diisopropylethylamine (DIPEA). 2.0 equivalents (based on resin substitution) of 0.5 M HOBt solution in DMF can be added to suppress racemization. Mix for 10-60 minutes until the Kaiser test is negative.

Coupling with Benzotriazole-1-yloxy-trispyrrolidinophosphonium Hexafluorophosphate

Dissolve 1.1 equivalents (based on resin substitution) of the protected amino acid in DMF (5 mL/g of resin) and add to the resin. Add 1.1 equivalents (based on resin substitution) of 1.0 M PyBOP solution and 2.2equivalents (based on resin substitution) of diisoproplyethylamine (DIPEA). 1.1equivalents (based on resin substitution) of 0.5 M HOBt solution in DMF can be added to suppress racemization. Mix for 10-60 minutes until the Kaiser test is negative.

Coupling of N-Methyl Amino Acids with Bromo-trispyrrolidino-phosphonium hexafluorophosphate

Suspend the resin in DCM (10 mL/gram resin). Dissolve 2 equivalents (based on resin substitution) of the protected amino acid in DCM or DMF. Add the solution to the resin. Add 2 equivalents (based on resin substitution) of PyBroP[®]. Cool the mixture to 0 °C. Add 6 equivalents of disopropylethylamine (DIPEA). Mix 1 minute cold and 1



hour at room temperature. Filter the resin and wash with DCM.

Coupling with HBTU or TBTU

Dissolve 2.0 equivalents (based on resin substitution) of the protected amino acid in DMF (5 mL/g of resin) and add to the resin. Add 2.0 equivalents (based on resin substitution) of 1.0 M HBTU solution and 4.0 equivalents (based on resin substitution) of diisoproplyethylamine (DIPEA). 2.0 equivalents (based on resin substitution) of 0.5 M HOBt solution in DMF can be added to suppress racemization. Mix for 10-60 minutes until the Kaiser test is negative. Filter and wash the resin with DMF.

Coupling with TSTU in Aqueous Solvent Mixtures

the acid in а 2:2:1 Dissolve mixture of DMF/dioxane/water. Add 3 equivalents of diisopropylethylamine and 1.3 equivalents of TSTU. After the formation of the T-OSu ester is complete, add 1.5 equivalents of the amine. After the reaction is complete, the solvents are removed and the crude product is isolated.

CONCLUSION

In addition to peptides, amide bonds are present in a huge array of other organic compounds of biological interest such as peptoids, oligocarbamates, oligoamides, polyenamides, benzodiazepines, **B**-lactams, diketopiperazines and hydantoins. The development of new peptide coupling reagents and reactions has become a most fascinating field of research for many organic chemists with various backgrounds. This review has presented an overview of the recent development of peptide coupling reagents including racemisation suppressants. Perhaps one of the most significant advances in peptide coupling reagents was the emergence of the onium or fluoroformamidinium salts. Moreover, the discovery of racemisation suppressants has reinforced the coupling reagents by enhancing the reactivity as well as reducing racemisation and side reactions. It is believed that this report serves as an excellent guideline for the organic synthesis of bioactive molecules bearing peptide linkages.

Acknowledgement: We are thankful to IPT, SPMVV, Tirupati for providing the necessary facilities and UGC, New Delhi for granting the RFSMS.

REFERENCES

- 1. Bailey PD. An Introduction to Peptide Chemistry. Chichester:Wiley ;1990.
- 2. Jones J.The Chemical Synthesis of Peptides. OUP: Oxford ;1991.
- Bodansky M. Peptide Chemistry: a practical textbook. Verlag, Berlin :Springer;1993.
- 4. Bodansky M. Principles of Peptide Synthesis, 2nd ed.Verlag, Berlin:Springer;1993.
- 5. Bodansky M, Bodansky A.Practice of Peptide Synthesis, 2nded.Verlag, Berlin: Springer;1994.
- 6. Gutte B, Peptides: Synthesis, Structures and Applications, Ed., Academic Press:San Diego ;1995.

- Atherton E,Sheppard RC. Solid Phase Peptide Synthesis. IRL Press:Oxford ;1989.
- 8. Bodansky M,Martinez J.Side reactions in peptide synthesis. Synthesis.1981: 333.
- 9. Loyd-Williams P et al .Convergent solid-phase peptide synthesis. Tetrahedron.1993; 49:11065.
- 10. Albertson NF.Synthesis of peptides with mixed anhydrides.Org. React. 1962;12: 157.
- 11. Klausner YS, Bodansky M. The azide method in peptide synthesis. Synthesis. 1974:549.
- 12. Carpino LA et al.Peptide Synthesis via amino acid halides.Acc.Chem.Res.1996; 29: 268.
- 13. Greene TW, Wuts PGM. Protective Groups in Organic Synthesis, 3rd ed., Wiley: N.Y. 1999.
- 14. Kocienski PJ, Protecting Groups, Thieme: Stuttgart;1994.
- 15. Schelhaas M,Waldmann H.Protecting group strategies in organic synthesis. Angew.Chem.Int. Ed.1996; 35: 2057.
- Albericio F, Chinchilla R, Dodsworth DJ, Na'jera C. New trends in peptide coupling reagents. Org. Prep. Proced. Int. 2001;33: 203– 313.
- 17. Li P,Xu JCJ. Pept. Res. 2001; 58: 129–139.
- 18. Elmore DT. Peptide Synthesis.Amino Acids, Peptides, Proteins. 2002; 33: 83–134.
- Carpino LA, Beyermann M, Wenschuh H, Bienert M. Peptide synthesis via amino acid halides. Acc. Chem. Res. 1996; 29: 268– 274.
- Humphrey JM,Chamberlin AR. Chemical Synthesis of Natural Product Peptides: Coupling Methods for the Incorporation of Noncoded Amino Acids into Peptides. Chem. Rev. 1997; 97: 2243– 2266.
- 21. Klausner YS,Bodanszky M. Coupling reagents in peptide synthesis.Synthesis. 1972: 453–463.
- 22. Bailey PD. An introduction to peptide chemistry; Chichester: Wiley; 1990.
- 23. Bodanszky M. Principles of peptide synthesis. Berlin: Springer;1984.
- 24. Hruby VJ, Schwyzer R. In Peptide chemistry, design and synthesis of peptides, conformational analysis and biological functions. Pergamon: Oxford;1998.
- 25. Romoff TT,Goodman M. Certain amino acids are prone to epimerizationj. Pept. Res. 1997;49:281–292.
- Ward DE,Lazny R, Pedras MSC. Synthesis of the host-selective phytotoxin destruxin B. Avoiding diketopiperazine formation from an N-methyl amino acid dipeptide by use of the Boc-hydrazide derivative.Tetrahedron Lett. 1997; 38:339–342.
- 27. Bodanszky M,Martinez J. Side Reactions in Peptide Synthesis . Synthesis.1981: 333–356.
- Albericio F, Bofill JM, El-Faham A,Kates SA. Use of Onium Salt-Based Coupling Reagents in Peptide Synthesis. J. Org. Chem. 1998;63:9678–9683.
- 29. Castro B,Dormoy JR,Evin G,Selve C. Reactifs de couplage peptidique I (1) - l'hexafluorophosphate de benzotriazolyl Noxytrisdimethylamino phosphonium (B.O.P.) Tetrahedron Lett. 1975:1219-1222.
- 30. Kim MH,Patel DV. BOP, as reagent for mild and efficient preparation of esters.Tetrahedron Lett. 1994; 35: 5603-5606.
- Sliedregt KM,Schouten A,Kroon J,Liskamp RMJ. Reaction of N-trityl amino acids with BOP: Efficient synthesis of t-butyl esters as well as N-trityl serine- and threonine-β-lactones.Tetrahedron Lett. 1996;37: 4237-4240.
- 32. Sheehan JC,Hess GPJ .A new method of forming peptide bonds.J.Am. Chem. Soc. 1955;77:1067–1068.
- 33. Ko"nig W,Geiger R.A new method for synthesis of peptides:activation of carboxyl group with DCC using 1-hydroxy benzotriazoles as additives. Chem. Ber. 1970;103:788–798.
- Chen SH, Farina V, Vyas DM, Doyle TW, Long BH, Fairchild C. Synthesis and Biological Evaluation of C-13 Amide-Linked Paclitaxel (Taxol†) Analogs. J. Org. Chem. 1996;61: 2065–2070.



- Maryanoff BE,Greco MN, Zhang HC,Andrade Gordon P,Kauffman JA,Nicolaou, KC,et al. Macrocyclic Peptide Inhibitors of Serine Proteases. Convergent Total Synthesis of Cyclotheonamides A and B via a Late-Stage Primary Amine Intermediate. Study of Thrombin Inhibition under Diverse Conditions. J. Am. Chem. Soc. 1995; 117:1225–1239.
- Boger DL,Miyazaki S, Kim SH,Wu JH,Castle SL,Loiseleur O,et al. Total Synthesis of the Vancomycin Aglycon.J. Am. Chem. Soc. 1999;121:10004–10011
- Cao B,Park H,Joullie MM.Total synthesis of ustiloxin D. J. Am.Chem. Soc. 2002; 124:520–521.
- Carpino LA, El-Faham A. The Diisopropylcarbodiimide/1-Hydroxy-7-azabenzotriazole System: Segment Coupling and Stepwise Peptide Assembly.Tetrahedron. 1999; 55:16813–6830.
- Gibson FS,Park MS,Rapoport H. BDCC and its applications to residue free esterifications ,peptide couplings and dehydrations.J. Org. Chem. 1994;59:7503–7507.
- 40. Shields JE,Carpenter FH. Synthesis of a Heptapeptide Sequence from Bovine Insulin. J. Am. Chem. Soc.1961;83:3066–3070.
- Y. Wolman, P. M. Gallop, A. Patchornik. Peptide synthesis via oxidation of hydrazides.J. Am. Chem. Soc.1961;83:1263.
- 42. Anderson GW, Zimmerman JE, Callahan FM. Hydroxy succinimide esters in peptide synthesis. J. Am.Chem. Soc. 1963; 85:3039.
- Dondoni A, Franco S, Junquera F, Mercha'n FL, Merino P, tejerot. Applications of sugar nitrones in synthesis: The total synthesis of(+)-polyoxin J. J. Org. Chem. 1997; 62: 5497–5507.
- Kovacs J, Ballina R,Rodin RL,Balasubramanian D,Applequist, Poly-β-L-aspartic acid. Synthesis through pentachlorophenyl active ester and conformational studies J. Am. Chem. Soc. 1965;87:119–120.
- Carpino LA, Ionescu D, El-Faham A. Peptide Coupling in the Presence of Highly Hindered Tertiary aminesj. Org. Chem. 1996; 61: 2460–2465.
- Castro B, Dormoy JR. Le perchlorate de chlorotrisdimethylamino phosphonium: un nouveau reactif pour le couplage peptidique.Tetrahedron Lett. 1972:4747–4750.
- 47. Castro B, Dormoy JR. Reactions des sels de trisdimethylamino(pseudo) halophosphonium sur les acides carboxyliques.Tetrahedron Lett. 1973:3243–3246.
- Coste J, Dufour MN, Pantaloni A,Castro B. Pybop[®]: A new peptide coupling reagent devoid of toxic by-product Tetrahedron Lett. 1990; 31: 669–672.
- Castro B,Dormoy JR, Evin G,Selve C. Reactifs de couplage peptidique I (1) - l'hexafluorophosphate de benzotriazolyl Noxytrisdimethylamino phosphonium (B.O.P.) Tetrahedron Lett. 1975: 1219–1222.
- Castro B,Dormoy JR,Dourtoglou B,Evin G,Selve C,Ziebler JC. Peptide Coupling Reagents VI1. A Novel, Cheaper Preparation of Benzotriazolyloxytris [dimethylamino] phosphonium Hexafluorophosphate (BOP Reagent) Synthesis .1976: 751–752.
- 51. Dormoy JR,Castro B. The reaction of hexamethyl phosphoric triamide (HMPT) with phosphoryl chloride : A reexamination. Application to a novel preparation of BOP reagent for peptide coupling .Tetrahedron Lett. 1979: 3321–3322.
- 52. Taunton J,Collins JL,Schreiber SL. Synthesis of Natural and Modified Trapoxins, Useful Reagents for Exploring Histone Deacetylase Function. J. Am. Chem. Soc.1996; 118: 10412–10422
- 53. Høeg-Jensen T, Jakobsen M H,Holm A A new method for rapid solution synthesis of shorter peptides by use ofPyBOP. Tetrahedron Lett. 1991;32: 6387–6390.
- 54. Fre'rot E, Coste J, Pantaloni A, Dufour MN, Jouin P. PyBOP® and PyBroP: Two reagents for the difficult coupling of the α , α -dialkyl amino acid, Aib. Tetrahedron .1991 47: 259–270.
- Anderson GW,Paul R. N,N'-CARBONYLDIIMIDAZOLE, A NEW REAGENT FOR PEPTIDE SYNTHESIS.J. Am. Chem. Soc. 1958; 80: 4423.
- Akaji K, Kuriyama N, Kimura T, Fujiwara Y, Kiso Y Anchoring of Fmoc amino acid to 4-alkoxybenzyl alcohol resin using a new esterification reagent. Tetrahedron Lett. 1992;33: 3177–3180.

- 57. Kato S, Morie T,Yoshida N. Synthesis and biological activities of metabolites of mosapride, a new gastroprokinetic agent. Chem. Pharm. Bull. 1995;43: 699–702.
- Li P, Xu JC. . Total Synthesis of Cyclosporin O Both in Solution and in the Solid Phase Using Novel Thiazolium-, Immonium-, and Pyridinium-Type Coupling Reagents: BEMT, BDMP, and BEP.Tetrahedron .2000; 56: 9949–9955.
- 59. Li P, Xu JC. Tetrahedron Lett A novel thiazolium type peptide coupling reagent for hindered amino acids . 1999; 40: 8301–8304.
- Li P, Xu JC Total Synthesis of Cyclosporin O Both in Solution and in the Solid Phase Using Novel Thiazolium, Immonium-, and Pyridinium-Type Coupling Reagents: BEMT, BDMP, and BEP. J. Org. Chem. 2000; 65: 2951–2958.
- Wischnat R, Rudolph J, Hanke R, Kaese R, May A, Theis H, et al. Improved Procedure for the Synthesis of Thiazolium-Type Peptide Coupling Reagents: BMTB as a New Efficient Reagent. Tetrahedron Lett. 2003;44:4393–4394.
- Saha AK, Schultz P,Rapoport H. 1,1'-Carbonylbis(3methylimidazolium) triflate: an efficient reagent for aminoacylations J. Am. Chem. Soc.1989; 111: 4856–4859.
- Gibson FS, Rapoport, H. Carboxy Terminus Coupling Using 1,1'-Carbonylbis(3-methylimidazolium triflate) (CBMIT) in the Presence of Cu(II) Salts . J. Org. Chem. 1995; 60:2615–2617.
- 64. Shioiri T, Ninomiya K,Yamada S Diphenylphosphoryl azide. New convenient reagent for a modified Curtius reaction and for peptide synthesis.J. Am. Chem. Soc.1972; 94: 6203–6205.
- Jackson AG,Kenner GW,Moore GA,Ramage R,Thorpe WD. Activation of carboxylic acids as diphenylphosphinic mixed anhydrides: application to peptide chemistrytetrahedron Lett. 1976;17:3627–3630.
- Bernasconi S,Comini A, Corbella A,Gariboldi P,Sisti M. Activation of 2-Alkenoic Acids as Mixed Anhydrides with Diphenylphosphinic Acid for the Formation of Carboxamides.Synthesis.1980: 385–387.
- Diago-Meseguer J,Palomo-Coll AL. A New Reagent for Activating Carboxyl Groups; Preparation and Reactions of N,N-Bis[2-oxo-3-oxazolidinyl]phosphorodiamidic Chloride .Synthesis .1980:547–551.
- Tung RD,Rich DH. Bis(2-oxo-3-oxazolidinyl)phosphinic chloride (1) as a coupling reagent for N-alkyl amino acids. J. Am. Chem. Soc.1985; 107: 4342–4343.
- Brady SF, Freidinger RM, Paleveda WJ, Colton CD, Homnick CF, et al. Large-scale synthesis of a cyclic hexapeptide analog of somatostatin. J. Org. Chem. 1987;52: 764–769.
- Boger DL, Chen JH, Saionz KW. (–)-Sandramycin: Total Synthesis and Characterization of DNA Binding Properties. J. Am. Chem. Soc.1996; 118: 1629–1644.
- Takuma S,Hamada Y,Shioiri T. An Extensive Survey by the Use of High Performance Liquid Chromatography on Racemization during the Coupling of Benzyloxycarbonyl-L-phenylalanyl-L-valine with L-Proline tert-Butyl Ester. Chem. Pharm. Bull.1982; 30: 3147–3153.
- Yamada SI,Kasai Y,Shioiri T. Diethylphosphoryl cyanide. A new reagent for the synthesis of amides.Tetrahedron Lett. 1973: 1595– 1598.
- Itoh F,Yoshioka Y,Yukishige K,Yoshida S,Wajima M, Ootsu K,et al . Non-glutamate Type Pyrrolo[2, 3-d]pyrimidine Antifolates. II. Synthesis and Antitumor Activity of N5-Substituted Glutamine Analogs Chem. Pharm. Bull. 1996; 44 :1498–1509.
- 74. Scherkenbeck J,Plant A, Harder A, Mencke N. A highly efficient synthesis of the anthelmintic cyclooctadepsipeptide PF1022A .Tetrahedron .1995; 51: 8459–8470.
- Chen S, Xu J. Pentafluorophenyl diphenylphosphinate a new efficient coupling reagent in peptide chemistry. Tetrahedron Lett. 1991; 32:6711–6714.
- Deng J, Hamada Y, Shioiri T. An Efficient Synthesis of Alterobactin A; A Super Siderophore of Marine Origin. Synthesis. 1998: 627– 638.
- Katoh T, Ueki M. 3-dimethylphosphinothioyl-2(3H)-oxazolone (MPTO), a promising new reagent for racemization-free coupling .Int. J. Pept. Protein Res. 1993; 42:264–269.
- Kisoy, Miyazaki T, Satomi M, Hiraiwa H, Akita T. An 'active ester'type mixed anhydride method for peptide synthesis. Use of the



new reagent, norborn-5-ene-2,3-dicarboximido diphenyl phosphate (NDPP).J. Chem. Soc., Chem. Commun. 1980: 1029–1030.

- 79. Ramage R, Ashton CP, Hopton D, Parrott MJ. A new reagent for the mediation of amide bond formation in peptide synthesis. Tetrahedron Lett. 1984; 25: 4825–4828.
- 80. Kim S, Chang H, Ko YK. Benzotriazol-1-yl diethyl phosphate. A new convenient coupling reagent for the synthesis of amides and peptides Tetrahedron Lett. 1985; 26:1341–1342.
- 81. Watanabe Y,Mukaiyama T. A convenient method for the synthesis of carboxamides and peptides by the use of tetrabutylammonium salts. Chem. Lett. 1981: 285–288.
- Mukaiyama T,Kamekawa K,Watanabe Y. One-pot cyclization of a peptide by the use of (5-nitropyridyl)diphenyl phosphinate: the synthesis of cyclic decapeptide gramicidin s .Chem. Lett.1981 :367– 1370.
- 83. Kunieda T, Abe Y, Higuchi T, Hirobe M. A new reagent for activating carboxyl groups: diphenyl 2-oxo-3-oxazolinylphosphonate Tetrahedron Lett. 1981;22: 1257–1258.
- Ueda M,Oikawa H. 1,2-Benzisoxazol-3-yl diphenyl phosphate: a new, reactive activating agent for the synthesis of amides, esters, and peptides via condensation J. Org. Chem. 1985; 50: 760–763.
- Fan CX, Hao XL,Ye YH. A novel organophosphorus compound as a coupling reagent for peptide synthesis Synth. Commun. 1996; 26:1455–1460.
- Tang YC, Xie HB, Tian GL,Ye YH. Synthesis of cyclopentapeptides and cycloheptapeptides by DEPBT and the influence of some factors on Cyclisation J. Pept. Res.2002; 60: 95–103.
- 87. Yun-hua Ye,Haitao Li,Xiahu Jiang.DEPBT as an efficient coupling reagent for amide bond formation with remarkable resistance to racemization.Peptide Science.2004;80:172-178.
- Weisz I, Roboz J, Bekesi G. Acidic coupling and aminolytic TFA cleavage approaches in a new synthesis of an L-sarcolysin containing antitumor tripeptide ester. Tetrahedron Lett. 1996; 37:563–566.
- Rozov LA, Rafalko PW, Evans SM, Brockunier L, Ramig K. Asymmetric Synthesis of the Volatile Anesthetic 1,2,2,2-Tetrafluoroethyl Chlorofluoromethyl Ether Using a Stereospecific Decarboxylation of Unusual Stereochemical Outcome.J. Org. Chem. 1995; 60: 1319–1325.
- Carpino LA, Cohen BJ, Stephens K E Jr,Sadat-Aalaee Y,Tien JH, Langridge DC. (Fluoren-9-ylmethoxy)carbonyl (Fmoc) amino acid chlorides. Synthesis, characterization, and application to the rapid synthesis of short peptide segments.J. Org. Chem.1986; 51: 3732– 3734.
- Zhang LH, Chung JC,Costello TD,Valvis I, Ma P, Kauffman S, Ward R. The enantiospecific synthesis of an isoxazoline. A RGD mimic platelet gpiib/iiia antagonist. J. Org. Chem. 1997; 62: 2466–2470.
- 92. Lenman MM,Lewis A,Gani D.J. Chem. Soc., Perkin Trans.1997;1:2297–2311.
- Senokuchi K, Nakai H, nagaoy, Sakai Y, Katsube N, Kawamura M. Bioorg. Med. Chem. 1998;6: 441–463.
- Wissner A,Grudzinskas CV. Reaction oftert -butyldimethyl-silyl esters with oxalyl chlorides dimethylformamide: preparation of carboxylic acids under neutral conditions J. Org. Chem. 1978; 43:3972–3974.
- Venkataraman K,Wagle D.R. Cyanuric chloride- An useful reagent for converting carboxylic acids into chlorides, esters,anhydrides and peptides. Tetrahedron Lett. 1979; 20:3037–3040.
- 96. Kaminski ZJ. 2-Chloro-4,6-dimethoxy-1,3,5-triazine. A new coupling reagent for peptide synthesis. Synthesis. 1987: 917–920.
- Falb E,Yechezkel T, Salitra Y, Gilon C. In situ generation of Fmocamino acid chlorides using bis(trichloromethyl) carbonate and its utilization for difficult couplings in solid-phase peptide synthesis .J. Pept. Res. 1999; 53: 507–517.
- 98. Zouikri M,Vicherat A, Aubry A,Marraud M, Boussard G. J. Pept. Res.1998;52:19–26.
- Thern B, Rudolph J, Jung G. Triphosgene as highly efficient reagent for the solid-phase coupling of N-alkylated amino acids - total synthesis of cyclosporin O.Tetrahedron Lett. 2002;43:5013–5016.

- 100. Carpino LA,Mansour EME,Sadat-Aalaee D. Tert-Butyloxycarbonyl and benzyloxycarbonyl amino acid fluorides. New, stable rapidacting acylating agents for peptide synthesis. J. Org.Chem. 1991; 56: 2611–2614.
- Depew KM, Marsden SP, Zatorska D, Zatorski A, Bornmann WG, Danishefsky. Total Synthesis of 5-N-Acetylardeemin and Amauromine: Practical Routes to Potential MDR Reversal Agents. J. Am. Chem. Soc. 1999;121:11953–11963.
- 102. Carpino LA, El-Faham A. Tetramethylfluoroformamidinium Hexafluoro phosphate: A Rapid-Acting Peptide Coupling Reagent for Solution and Solid Phase Peptide Synthesis J. Am. Chem. Soc. 1995; 117:5401–5402.
- EI-Faham A. Bis(tetramethylene)fluoroformamidinium Hexafluorophosphate (BTFFH): A Convenient Coupling Reagent for Solid Phase Peptide Synthesis.Chem. Lett. 1998: 671–672.
- 104. Kim YA, Shin HN, Park MS, Cho SH, Han SY. Studies toward a synthesis of C3-epimauritine D: construction of the macrocycle . Tetrahedron Lett.2003;44: 2557–2560.
- Olah GA, Nojima M, Kerekes I. Synthetic Methods and Reactions; IV.1 Fluorination of Carboxylic Acids with Cyanuric Fluoride . Synthesis. 1973;487–488.
- Carpino LA, Mansour EME, El-Faham A. Amino Acid Fluorides as Reactive Peptide Coupling Reagents .J. Org. Chem. 1993; 58: 4162– 4164.
- 107. Savrda J,Chertanova L,Wakselman M. Synthesis of Nalkoxycarbonyl amino acid N-carboxyanhydrides and N,Ndialkoxycarbonyl amino acid fluorides, and the behavior of these amino acid derivatives. Tetrahedron. 1994; 50:5309–5322.
- Kim YA, Han SY. Comparative study of cyanuric fluoride and BOP-CI carbonyl activators in peptide coupling reactions. Bull. Kor. Chem.Soc. 2000; 21: 943–946.
- 109. Wenschuh H, Beyermann M,Winter R, Blenert M,Ionescu D,Carpino LA. Fmoc amino acid fluorides in peptide synthesis — Extension of the method to extremely hindered amino acids. Tetrahedron Lett. 1996; 37:5483–5486.
- Dourtoglou V, Ziegler JC, Gross B. L'hexafluorophosphate de Obenzotriazolyl-N,N-tetramethyluronium: Un reactif de couplage peptidique nouveau et efficace. Tetrahedron Lett.1978: 1269– 1272.
- 111. Dourtoglou V,Ziegler JC,Gross B. O-Benzotriazolyl-N,N,N',N'tetramethyluronium Hexafluorophosphate as Coupling Reagent for the Synthesis of Peptides of Biological Interest. Synthesis. 1984: 572–574.
- Knorr R, Trzeciak A, Bannwarth W,Gillessen D. New coupling reagents in peptide chemistry. Tetrahedron Lett. 1989, 30, 1927– 1930.
- 113. Carpino LA, Imazumi H,EI-Faham A, Ferrer FJ,Zhang C, Lee Y,et al. The Uronium/Guanidinium Peptide Coupling Reagents: Finally the True Uronium Salts Angew. Chem. Int. Ed. 2002;41: 441–445.
- Carpino LA, Henklein P, Foxman BM, Abdelmoty I,Costisella B, Wray V,et al. . The Solid State and Solution Structure of HAPyU. J. Org. Chem.2001; 66: 5245–5247.
- 115. Nielsen PE, Egholm M, Berg RH, Buchardt O. Sequence-selective recognition of DNA by strand displacement with a thymine-substituted polyamide. Science. 1991; 254: 1497–1500.
- 116. Tedeschi T, Corradini R, Marchelli R, Pushl A, Nielsen PE. Racemization of chiral pnas during solid-phase synthesis: effect of the coupling conditions on enantiomeric purity. Tetrahedron: Asymmetry. 2002; 13:1629–1636.
- 117. Corradini R, Sforza S, Dossena A,Palla G, Rocchi R, Filira F,et al. Epimerization of peptide nucleic acids analogs during solid-phase synthesis: optimization of the coupling conditions for increasing the optical purity. Perkin Trans, 2001;1: 2690–2696.
- 118. Kofoed T, Hansen HF, Ørum H, Koch T. J. Pept Sci. 2001; 7:402–412.
- 119. Chen, S.; Xu, J. A new coupling reagent for peptide synthesis. Benzotriazolvyloxy-bus (pyrroltdino) -carbonium hexaflouorophosphate (BBC).Tetrahedron Lett. 1992, 33, 647–650.



- 120. Ehrlich A, Rothemund S, Brudel M, Beyermann M,Carpino LA, Bienert M. Synthesis of cyclic peptides via efficient new coupling reagents.Tetrahedron Lett. 1993; 34:4781–4784.
- 121. Bofill JM, Fernando A. Understanding the structure/reactivity of aminium/uronium salts as coupling reagents in peptide synthesis .Tetrahedron Lett.1999; 40: 2641–2644.
- Haddadi ME, Cavelier F, Vives E, Azmani A, Verducci J, Martinez J. . All-L-Leu-Pro-Leu-Pro: a challenging cyclization .J. Pept. Sci. 2000; 6: 560–570.
- 123. Ehrlich A, Heyne HU, Winter R, Beyermann M, Haber H, Carpino LA Cyclization of all-L-Pentapeptides by Means of 1-Hydroxy-7azabenzotriazole-Derived Uronium and Phosphonium Reagents J. Org. Chem. 1996;61: 8831–8838.
- 124. Hale KJ, Lazarides L. Synthetic Route to the GE3 Cyclodepsipeptide. Org. Lett. 2002;4: 1903–1906.
- 125. Kamenecka TM, Danishefsky SJ. Chem. Eur. J. 2001;7: 41–63.
- 126. Rinehart KL,Kishore V, Nagarajan S, Lake RJ,Gloer JB, Bozich FA. Total Synthesis of Didemnins A, B, and C.J. Am. Chem. Soc. 1987;109: 6846–6848.
- 127. Hamada Y,Kondo Y, Shibata M, Shioiri T. Efficient total synthesis of didemnins A and B. J. Am. Chem. Soc. 1989;111: 669–673.
- Jouin P, Poncet J, Dufour MN, Pantaloni A, Castro B. Synthesis of the cyclodepsipeptide nordidemnin B, a cytotoxic minor product isolated from the sea tunicate Trididemnum cyanophorum. J.Org. Chem. 1989; 54: 617–627.
- 129. Li WR, Ewing WR, Harris BD, Joullie MM. Total synthesis and structural investigations of didemnins A, B, and C.J. Am.Chem.Soc.1990; 112: 7659–7672.
- Schmidt U,Kroner M, Griesser H. Total synthesis of didemnins-2,synthesis of didemnins A,Band C. Tetrahedron Lett. 1988; 29:4407–4408.
- 131. Jou G, Gonza'lez I, Albericio F, Lloyd-Williams P,Giralt E. Total synthesis of dehydrodidemnin B. Use ot uronium and phosphonium salt coupling reagents in peptide synthesis in solution. J. Org. Chem. 1997; 62: 354–366.
- 132. El-Faham A, Albericio F Morpholine-Based Immonium and Halogeno amidinium Salts as Coupling Reagents in Peptide synthesis.J. Org. Chem. 2008; 73: 2731.
- 133. Subirós-Funosas R, Prohens R, Barbas R, El-Faham A,Albericio F.xyma: An Efficient Additive for Peptide Synthesis to Replace the Benzotriazole-Based hobt and hoat with a Lower Risk of Explosion.Chem. Eur. J. 2009;15: 9394.
- 134. EI-Faham A, Subirós-Funosas R, Prohens R, Albericio F.COMU: A Safer and More Effective Replacement for Benzotriazole-Based Uronium Coupling Reagents. Chem. Eur. J. 2009; 15: 9404.
- 135. Carpino, L.A. et al. Angew. Chem. Int. Ed. 2002; 41: 441
- 136. Kimya,Shin HN, Park MS, Cho SH, Han SY. Studies toward a synthesis of C3-epimauritine D: construction of the macrocycle .Tetrahedron Lett.2003 ;44: 2557–2560.
- 137. Vaughan JR . Acylalkylcarbonates as acylating agents for the synthesis of peptides.J. Am. Chem. Soc. 1951; 73: 3547.
- Beaulieu PL, Lavalle'e P, Abraham A, Anderson PC,Boucher C, Bousquet Y. Practical, Stereoselective Synthesis of Palinavir, a Potent HIV Protease Inhibitor.J. Org. Chem. 1997, 62, 3440–3448.
- 139. Herrmann M,Ehrler J,Ayser H, Rindlisbacher A, Ho⁻fle G. Eur. Solvent Effects on the Antioxidant Activity of Vitamin E1. J. Org.Chem. 1999: 3381–3392.
- 140. Sibi MP, Stessman CC, Schultz JA,Christensen JW, Lu J, Marvin M. A Convenient Synthesis of N-Methoxy-N-methylamides from Carboxylic Acids. Synth. Commun. 1995;25 : 1255–1264.
- 141. Berrien JF, Billion MA, Husson HP. . A new approach to the asymmetric synthesis of carbacephams. J. Org. Chem. 1995; 60: 2922–2924.
- Li P, Xu JC. 1-Ethyl 2-halopyridinium salts, highly efficient coupling reagents for hindered peptide synthesis both in solution and the solid-phase.Tetrahedron. 2000; 56: 8119–8131.
- 143. Li P, Xu JC. 2-Bromo-1-ethyl Pyridinium Tetrafluoroborate (BEP): A Powerful Coupling Reagent for N-Methylated Peptide Synthesis.Chem. Lett. 2000:204–205.

- 144. Mohapatra DK, Datta A. . Di-tert-Butyl Dicarbonate: A Novel Reagent for the Efficient Synthesis of Dipeptides Under Mild Conditions J. Org. Chem. 1999;64:6879–6880.
- 145. Falchi A., Giacomelli G, Porcheddu A, Taddei M. 4-(4,6-Dimethoxy-1,3,5-triazin-2-yl)-4-methyl-morpholinium chloride. A Valuable Alternative to pybop for Solid Phase Peptide Synthesis. Synlett.2000: 275–277.
- Murakami M, Hayashi M, Tamura N, Hoshino Y, Ito Y. A new watercompatible dehydrating agent DPTF. Tetrahedron Lett. 1996; 37: 7541–7544.
- 147. Robertson N, Jiang L, Ramage R Racemisation studies of a novel coupling reagent for solid phase peptide synthesis.Tetrahedron .1999; 55: 2713–2720.
- 148. Jiang L, Davision A, Tennant G, Ramage R. Synthesis and application of a novel coupling reagent, ethyl 1-hydroxy-1H-1,2,3-triazole-4-carboxylate. Tetrahedron. 1998; 54:14233– 14254.
- 149. Carpino LA, Ionescu D, El-Faham A Beyermann M,Henklein P,Hanay C Tetramethylfluoroformamidinium hexafluorophosphate: a rapid-acting peptide coupling reagent for solution and solid phase peptide synthesis. Org.Lett. 2003; 5: 975– 977.
- 150. Nishiyama Y, Tanaka M, Saito S, Ishizuka S, Mori T, Kurita, K. A racemization-free coupling method for peptides having Nmethylamino acids at the carboxy-termini .Chem. Pharm. Bull. 1999; 47: 576–578
- 151. Nishiyama Y, Ishizuka S, Kurita K.O-(7-Azabenzotriazol-1-yl)-1,1,3,3-Tetra methyluronium hexafluorophosphate--1-hydroxy-7azabenzotriazole-copper(II) chloride: a promising epimerizationfree segment coupling system for peptide synthesis. Tetrahedron Lett.2001; 42: 8789–8791
- 152. Van den Nest W, Yuval S, Albericio F. Cu(obt)2 and Cu(oat)2, copper(II)-based racemization suppressors ready for use in fully automated solid-phase peptide synthesis. J. Pept. Sci. 2001;7: 115– 120.

Abbreviations

Aib, a-aminoisobutyric acid AOMP, 5-(7-azabenzotriazol-1-yloxy)-3,4- dihydro-1-methyl 2Hpyrroliumhexachloroantimonate AOP, (7-azabenzotriazol-1-yl)oxytris-dimethylamino) phosphoniumhexafluorophosphate BDD,bis[[4-(2,2-dimethyl-1,3-dioxolyl)]-methyl] carbodiimide BDMP, 5-(1H-benzotriazol-1-yloxy)-3,4-dihydro-1-methyl 2H-pyrrolium hexachloroantimonate BDP, benzotriazol-1-yl diethyl phosphate BEC, N-tert-butyl-N0-ethylcarbodiimide BEMT, 2-bromo-3-ethyl-4-methyl thiazoliumTetrafluoroborate BEP, 2-bromo-1-ethyl pyridinium tetrafluoroborate BEPH, 2-bromo-1-ethyl pyridinium hexa chloro antimonate BMC, N-tert-butyl-N0-methylcarbodiimide BMP-CI, N,N¹-bis morpholino phosphinic chloride BMPI ,2-bromo-1-methylpyridinium iodide BMTB ,2-bromo-3-methyl-4-methyl thiazolium bromide BOI ,2-(benzotriazol-1-yl)oxy-1,3-dimethylimidazolidinium hexafluorophosphate BOMI, benzotriazol-1-yloxy-N,N-dimethyl-methaniminium hexachloroantimonate BOP, benzotriazol-1-loxytris (dimethyl-amino)-phosphonium hexafluorophosphate BOP-CI, N,N-bis(2-oxo-3-oxazolidinyl)-phosphinic chloride BPMP 1-(1H-benzotriazol-1-yloxy)phenyl-methylene pyrrolidinium hexachloroantimonate BroP bromotris(dimethylamino)phosphonium hexafluorophosphate BTC bis (trichloromethyl)carbonate, BTFFH, bis (tetramethylene)hexafluorophosphate, CBMIT 1, 10-carbonylbis (3-methyl-imidazolium)-triflate CDI 1, 10-carbonyldiimidazole, CDMT 2-chloro-4,6-dimethoxy-1,3,5-triazine, CIC N-cyclohexyl-N0-isopropylcarbodiimide, CIP 2-chloro-1, 3-dimethylimidazolidinium hexafluorophosphate

CMBI 2-chloro-1, 3-dimethyl 1H-benzimidazolium hexafluorophosphate,



CMPI 2-chloro-1-methylpyridinium iodide Cpt-Cl 1-oxo-chlorophospholane, DBDMAP 2,6-di-tert-butyl-4-(dimethylamino)pyridine DCC N,N0-dicyclohexylcarbodiimide, DECP diethylcyanophosphonate, Deg a,a-diethylglycine, DEPB diethyl phosphorobromidate, DEPBO N-diethoxyphosphoryl benzoxazolone, DEPBT 3-(diethoxyphosphoryloxy)-1,2,3-benzotriazin-4(3H)-one DEPC diphenvl phosphorochloridate. DFIH 1, 3-dimethyl-2-fluoro-4,5-dihydro-1H-imidazolium hexafluorophosphate DIC N, N-diisopropylcarbodiimide, DIEA (DIPEA) diisopropylethylamine, DMTMM 4-(4,6-dimethoxy[1,3,5]triazin-2-yl)-4-methylmorpholinium chloride DOMP,5-(30,40-dihydro-40-oxo-10,20,30-benzotriazin-30-yloxy)-3,4dihydro-1-methyl 2Hpyrrolium hexachloroantimonate. DOPBO N-(2-oxo-1, 3, 2-dioxaphosphorinanyl)- benzoxazolone DOPBT 3-[O-(2-oxo-1,3,2-dioxaphosphorinanyl)-oxy]-1,2,3-benzotriazin-4(3H)-one,DPP-CI diphenylphosphinic chloride DPPA diphenylphosphoryl azide, DPTF 2,2-dichloro-5-(2-phenylethyl)-4-(trimethylsilyl)-3-furanone, EDC 1-[3-(dimethylamino)propyl]-3-ethylcarbodiimide Hydrochloride, FDPP pentafluorophenyl diphenyl phosphinate, FEP 2-fluoro-1-ethyl pyridinium tetrafluoroborate, FEPH 2-fluoro-1-ethyl pyridinium hexachloroantimonate FOMP 5-(pentafluorophenyloxy)-3, 4-dihydro-1-methyl 2H pyrrolium hexachloroantimonate. HAMDU O-(7-azabenzotriazol-1-yl)-1, 3-dimethyl-,3dimethyleneuronium hexafluorophosphate, HAPipU O-(7-azabenzotriazol-1-yl)-1,1,3,3-bis(pentamethylene)uronium hexafluorophosphate, HATU O-(7-azabenzotriazol-1-yl)-1, 1,3,3-tetramethyluronium hexafluorophosphate HBPyU O-(benzotriazol-1-yl)oxybis-(pyrrolidino)-uronium hexafluorophosphate HBTU O-(benzotriazol-1-yl)-1,1,3,3-tetramethyluronium hexafluorophosphate HDTU O-(3,4-dihydro-4-oxo-1,2,3-benzotriazin-3-yl)-1,1,3,3tetramethyluronium hexafluorophosphate HIP a-(a-hydroxyisovaleryl)propionic acid HOAt 1-hydroxy-7-azabenzotriazole, HOBt 1-hydroxybenzotriazole,

HOCt ethyl-1-hydroxy-1H-1,2,3-triazole-4-carboxylate HODhbt 3,4-dihydro-3-hydroxy-4-oxo-1,2,3-benzotriazine, HODT S-(1-oxido-2-pyridinyl)-1,3-dimethyl-1,3-trimethylenethiouronium hexafluorophosphate, HOSu N-hydroxysuccinimide, HOTT S-(1-oxido-2-pyridinyl)-1,1,3,3-tetramethylthiouronium Hexafluorophosphate, HPyOPfp N,N,N0,N0-bis(tetramethylene)-O-pentafluorophenyluronium hexafluorophosphate, IBCF isobutyl chloroformate. Iva isovaline, MPTA dimethylphosphinothioyl azide, MPTO 3-dimethylphosphinothioyl-2(3H)-oxazolone, NDPP norborn-5-ene-2,3-dicarboximidodiphenylphosphate, PTF benzyltriphenylphosphonium dihydrogen trifluoride, PyAOP [(7-azabenzotriazol-1-yl)oxy]tris-(pyrrolidino) phosphonium hexafluorophosphate, PyBOP benzotriazol-1-yloxytri(pyrrolidino)-phosphonium hexafluorophosphate, PyBroP bromotri(pyrrolidino) phosphonium hexafluorophosphate, PyCloP chlorotri(pyrrolidino)phosphonium hexafluorophosphate, PyCIU chloro-1,1,3,3-bis(tetramethylene)-formamidinium Hexafluorophosphate, SOMP 5-(succinimidyloxy)-3,4-dihydro-1-methyl 2H-pyrrolium hexachloroantimonate, TATU O-(7-azabenzotriazol-1-yl)-1,1,3,3-tetramethyluronium tetrafluoroborate, TBTUO-benzotriazol-1-yl-1,1,3,3-tetramethyluronium tetrafluoroborate, TDBTU2-(3,4-dihydro-4-oxo-1,2,3-benzotriazin-3-yl)-1,1,3,3tetramethyluronium tetrafluoroborate, TEMP 2,3,5,6-tetramethylpyridine, TFFH tetramethylfluoroformamidinium hexafluorophosphate Ths-Cl 5-methyl-1,3,4-thiadiazole-2-sulfonyl chloride, TNTU 2-(5-norbornene-2,3-dicarboximido)-1,1,3,3-tetramethyluronium tetrafluoroborate, TODT S-(1-oxido-2-pyridinyl)-1,3-dimethyl-1,3-trimethylenethiouronium tetrafluoroborate. TOTT S-(1-oxido-2-pyridinyl)-1,1,3,3-tetramethylthiouronium tetrafluoroborate, TOTUO-[cyano(ethoxycarbonyl)methyleneamino]-N,N,N,Nαtetramethyluronium tetrafluoroborate, TSTU 2-succinimido-1,1,3,3-tetramethyluronium tetrafluoroborate

